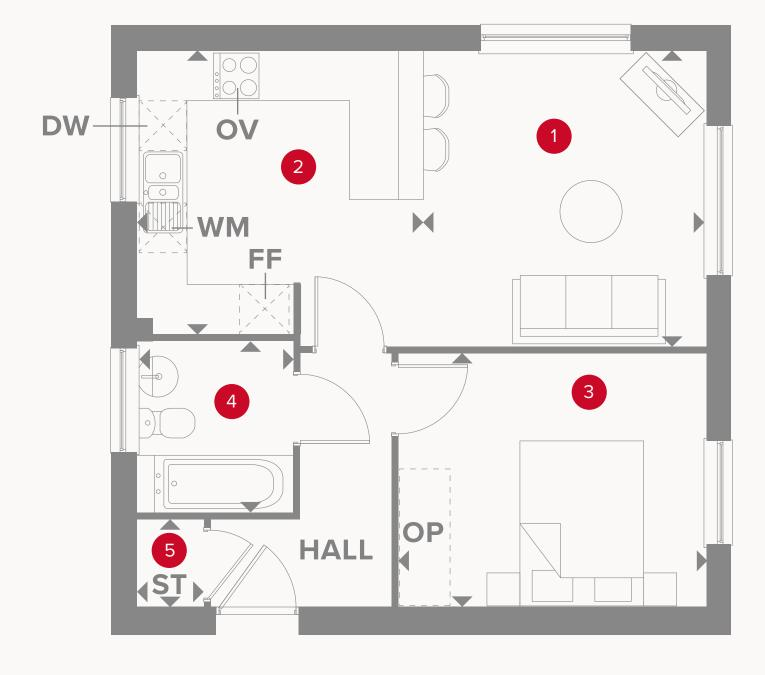




POETS GRANGE

ONE AND TWO BEDROOM APARTMENTS





KEY

[∞] Hob

OV Oven

FF Fridge/freezer

◆ Dimensions start

ST Storage cupboard

DW Dish washer space

WM Washing machine space

OP Optional wardrobe

APARTMENT A3

1	Lounge/Dining
	Louingerbinning

² Kitchen

3 Bedroom

4 Bathroom

5 Storage 1

12'2" x 11'9"

11'3" × 10'5"

12'3" × 10'1"

6'10" x 6'2"

3'5" × 2'7"

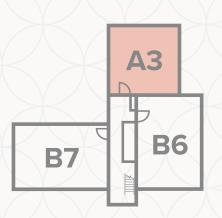
3.72 x 3.58 m

3.43 x 3.17 m

3.73 x 3.07 m

2.08 x 1.89 m

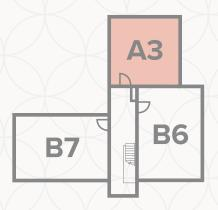
1.05 x 0.80 m



Ground Floor



B7



Second Floor



Customers should note this illustration is an example of the Apartment Type. All dimensions indicated are approximate and the furniture layout is for illustrative purposes only. Homes may be 'handed' (mirror image) versions of the illustrations, and may be detached, semi-detached or terraced. Materials used may differ from plot to plot including render and roof tile colours. Detailed plans and specifications are available for inspection for each plot at our Customer Experience Suite or Sales Centre during working hours and customers must check their individual specifications prior to making a reservation. Please note that the specification show in this plan may include optional upgrades from standard specification. Please speak with your Sales Consultant or visit MyRedrow for more information.

B6