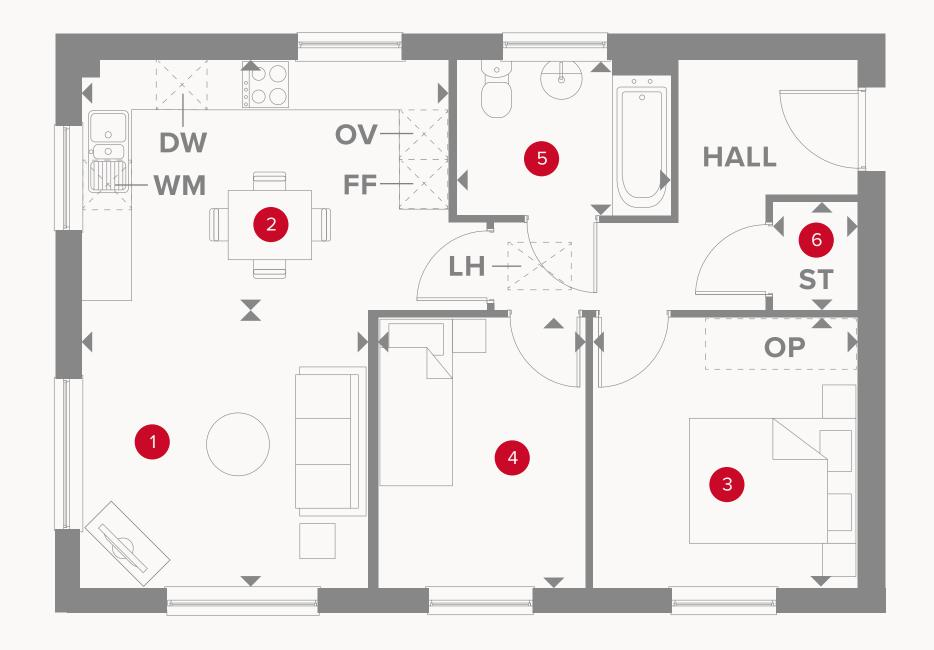




## POETS GRANGE

ONE AND TWO BEDROOM APARTMENTS





## **KEY**

₩ Hob

**OV** Oven

FF Fridge/freezer

Storage cupboardDimensions start

**DW** Dish washer space

**WM** Washing machine space

**OP** Optional wardrobe

LH Loft hatch

## APARTMENT B7

1	Lounge/Dining

2 Kitchen

3 Bedroom 1

4 Bedroom 2

5 Bathroom

6 Storage 1

11'3" × 11'3"

14'6" × 9'6"

10'8" x 10'5"

10'7" x 8'2"

8'5" x 6'2"

4'3" x 3'4"

**B7** 

3.43 x 3.43 m

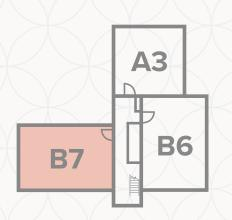
4.42 x 2.90 m

3.24 x 3.18 m

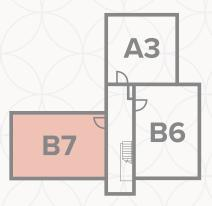
3.23 x 2.50 m

2.57 x 1.88 m

1.30 x 1.02 m







Second Floor



Customers should note this illustration is an example of the Apartment Type. All dimensions indicated are approximate and the furniture layout is for illustrative purposes only. Homes may be 'handed' (mirror image) versions of the illustrations, and may be detached, semi-detached or terraced. Materials used may differ from plot to plot including render and roof tile colours. Detailed plans and specifications are available for inspection for each plot at our Customer Experience Suite or Sales Centre during working hours and customers must check their individual specifications prior to making a reservation. Please note that the specification show in this plan may include optional upgrades from standard specification. Please speak with your Sales Consultant or visit MyRedrow for more information.

**B6**