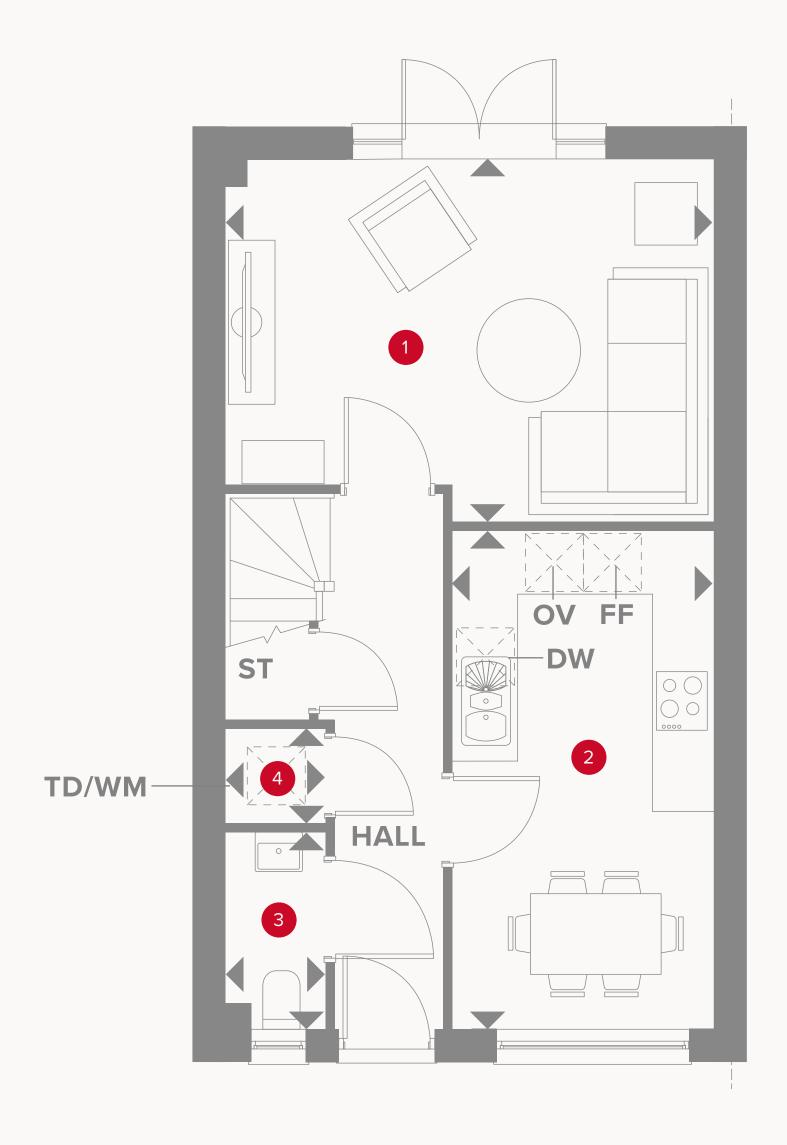




KENILWORTH

FOUR BEDROOM END-TERRACED HOME





THE KENILWORTH GROUND FLOOR

1 Lounge 15'4" x 11'3" 4.70 x 3.45 m

2 Kitchen/Dining 15'6" x 8'2" 4.75 x 2.49 m

3 Cloaks 6'2" x 3'3" 1.89 x 0.98 m

4 Laundry 3'3" x 2'10" 0.98 x 0.86 m





KEY

Hob

OV Oven

FF Fridge/freezer

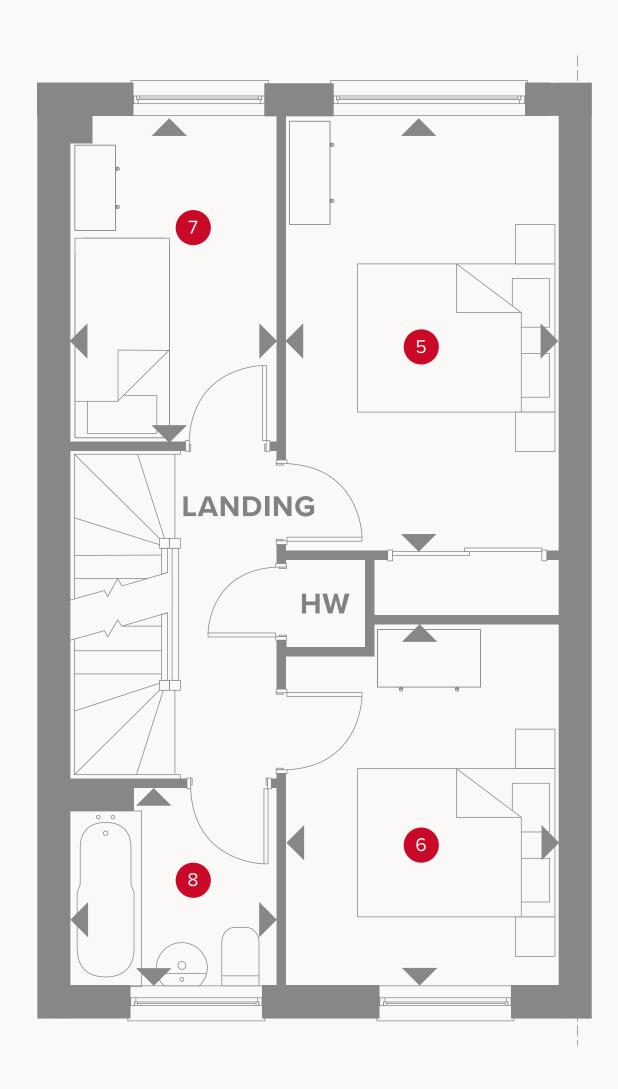
TD Tumble dryer space

◆ Dimensions start

ST Storage cupboard

WM Washing machine space

DW Dishwasher space



THE KENILWORTH FIRST FLOOR

5 Bedroom 2 13'7" x 8'6" 4.14 x 2.62 m

6 Bedroom 3 11'3" x 8'6" 3.45 x 2.62 m

7 Bedroom 4 10'2" x 6'5" 3.10 x 1.99 m

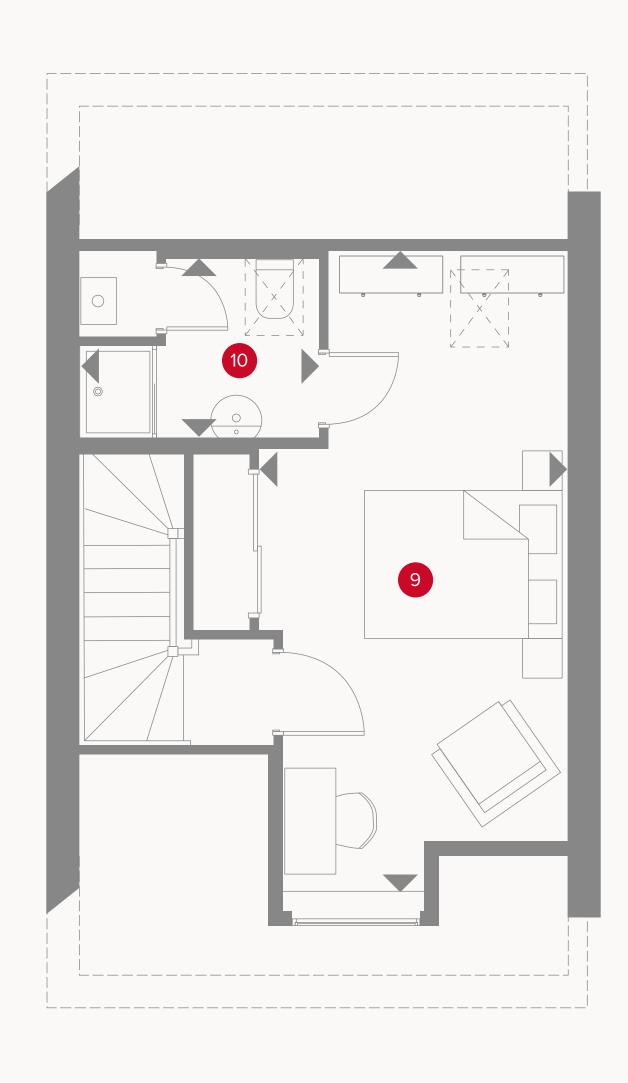
8 Bathroom 6'6" x 6'3" 1.99 x 1.90 m





KEY

HW Hot water cylinder



THE KENILWORTH SECOND FLOOR

9 Bedroom 1

20'2" × 9'7"

6.15 x 2.96 m

10 En-suite

7'7" × 5'7"

2.30 x 1.71 m







Customers should note this illustration is an example of the Kenilworth house type. All dimensions indicated are approximate and the furniture layout is for illustrative purposes only. Homes may be 'handed' (mirror image) versions of the illustrations, and may be detached, semi-detached or terraced. Materials used may differ from plot to plot including render and roof tile colours. Detailed plans and specifications are available for inspection for each plot at our Customer Experience Suite or Sales Centre during working hours and customers must check their individual specifications prior to making a reservation. Please note that the specification show in this plan may include optional upgrades from standard specification. Please speak with your Sales Consultant or visit MyRedrow for more information.

< KEY

◆ Dimensions start