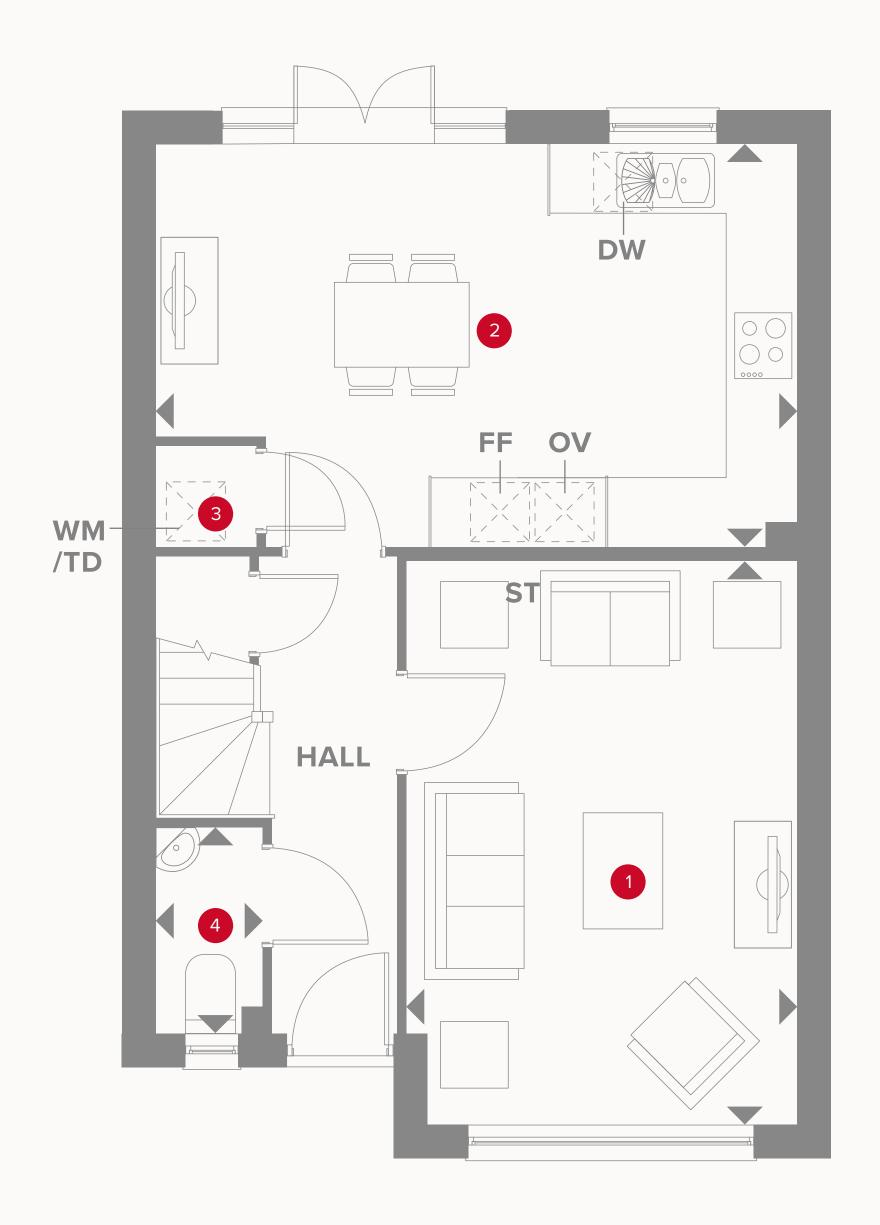




THE LUDLOW

THREE BEDROOM HOME





THE LUDLOW GROUND FLOOR

1 Lounge	15'11" x 10'10"	4.84 x 3.35 m
----------	-----------------	---------------

2	Kitchen/	18'2" × 11'5"	5.53 x 3.48 m
	Dining		

4 Clodks 1.76 x 0.90	4	Cloaks	5'9" x 2'11"	1.76 x 0.90 m
----------------------	---	--------	--------------	---------------





KEY

₩ Hob

OV Oven

FF Fridge/freezer

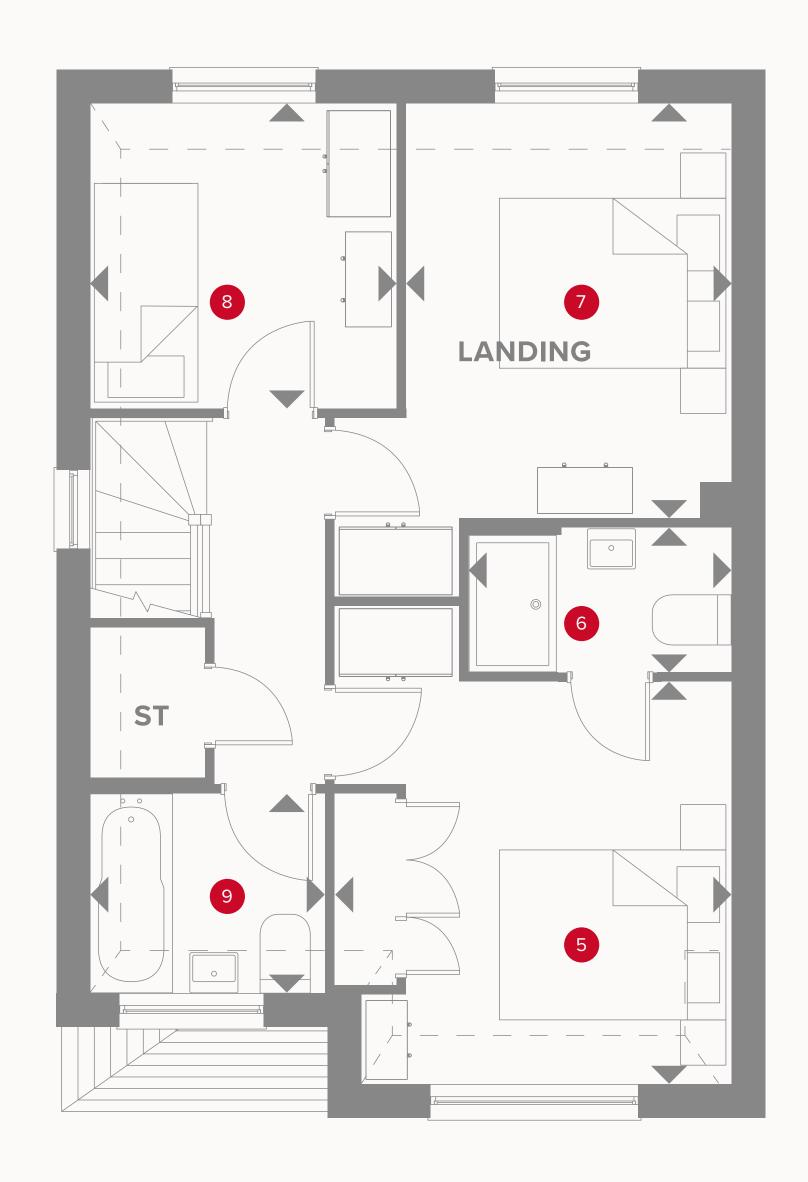
TD Tumble dryer space

◆ Dimensions start

ST Storage cupboard


WM Washing machine space

DW Dish washer space



THE LUDLOW FIRST FLOOR

5	Bedroom 1	11'4" × 11'3"	3.46 x 3.43 m
6	En-suite	7'5" x 4'1"	2.26 x 1.25 m
7	Bedroom 2	11'9" × 9'3"	3.58 x 2.81 m
8	Bedroom 3	8'6" × 8'8"	2.59 x 2.64 m
9	Bathroom	6'8" x 5'7"	2.02 x 1.71 m





KEY

■ Dimensions start **HW** Hot water storage



Customers should note this illustration is an example of the Ludlow house type. All dimensions indicated are approximate and the furniture layout is for illustrative purposes only. Homes may be 'handed' (mirror image) versions of the illustrations, and may be detached, semi-detached or terraced. Materials used may differ from plot to plot including render and roof tile colours. Detailed plans and specifications are available for inspection for each plot at our Sales Centre during working hours and customers must check their individual specifications prior to making a reservation.