



STRATFORD

FOUR BEDROOM HOME



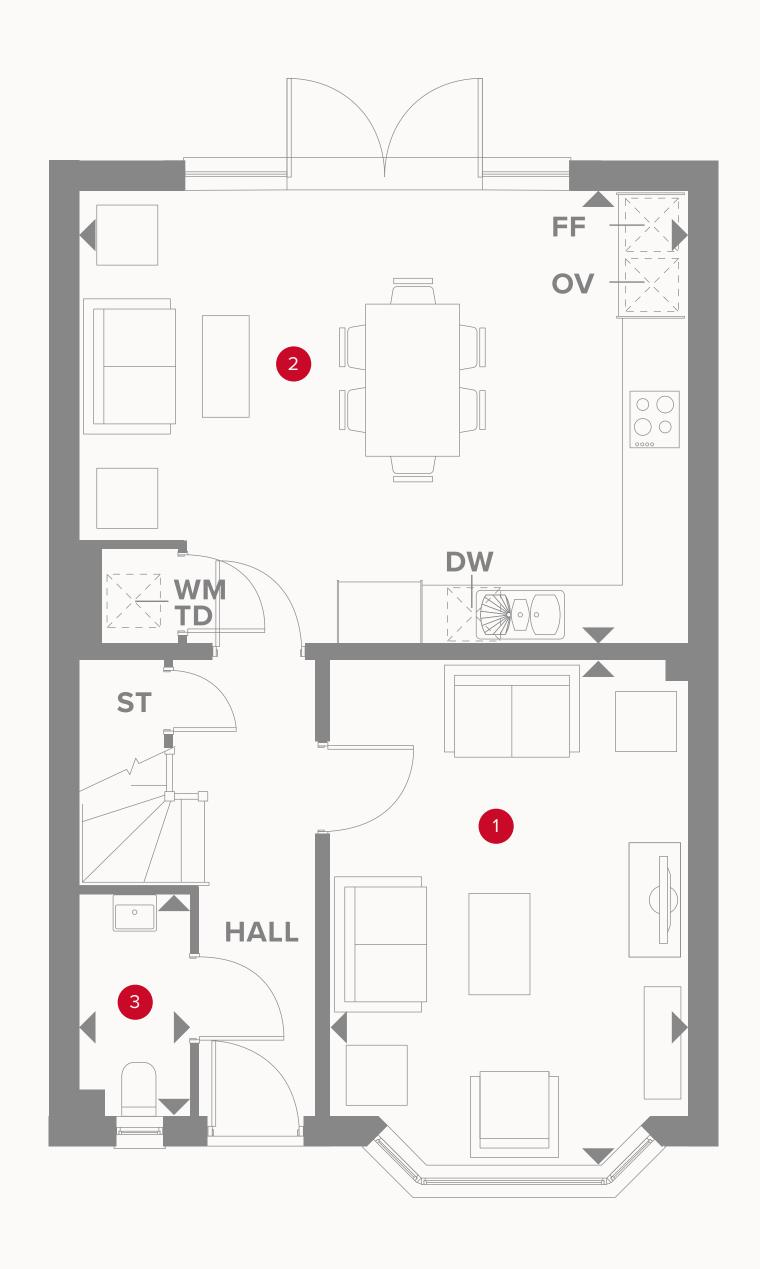




THE STRATFORD

FOUR BEDROOM HOME





THE STRATFORD GROUND FLOOR

1 Lounge 16'4" x 11'6" 4.97 x 3.51 m

2 Family/ 19'8" x 14'9" 5.99 x 4.49 m

Kitchen/ Dining

3 Cloaks 7'3" x 3'6" 2.20 x 1.07 m





KEY

[∞] Hob

OV Oven

FF Fridge/freezer

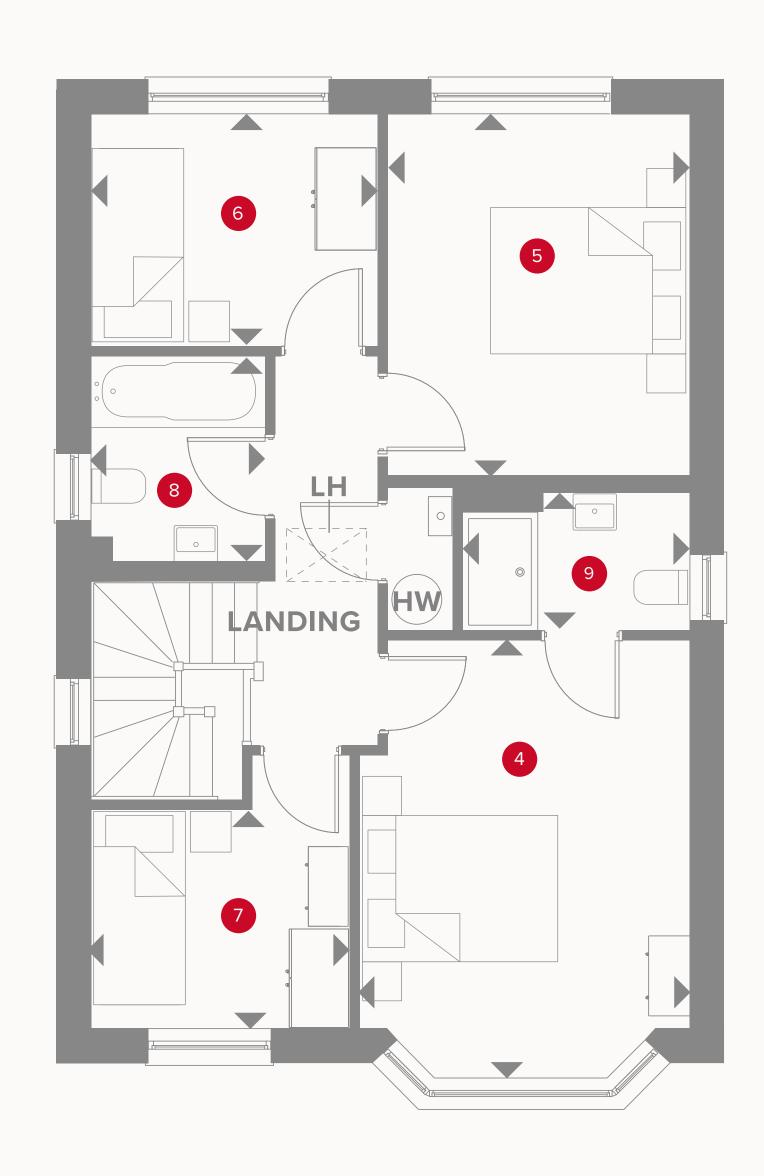
TD Tumble dryer space

◆ Dimensions start

ST Storage cupboard

WM Washing machine space

DW Dish washer space




THE STRATFORD FIRST FLOOR

4	Bedroom 1	14'2" × 10'10"	4.33 x 3.30 m
5	Bedroom 2	11'11" x 9'11"	3.62 x 3.02 m
6	Bedroom 3	9'5" x 7'8"	2.88 x 2.34 m
7	Bedroom 4	8'6" x 7'3"	2.60 x 2.20 m
8	Bathroom	6'9" x 5'9"	2.05 x 1.76 m

7'6" × 4'7"



9 En-suite



KEY

Dimensions start

LH Loft hatch

HW Hot water storage



Customers should note this illustration is an example of the Stratford house type.

All dimensions indicated are approximate and the furniture layout is for illustrative purposes only.

Homes may be 'handed' (mirror image) versions of the illustrations, and may be detached, semidetached or terraced. Materials used may differ from plot to plot including render and roof tile colours.

Detailed plans and specifications are available for inspection for each plot at our Sales Centre during working hours and customers must check their individual specifications prior to making a reservation.

All wardrobes are subject to site specification. Please see Sales Consultant for further details.

2.28 x 1.39 m