



# THREE BEDROOM HOME





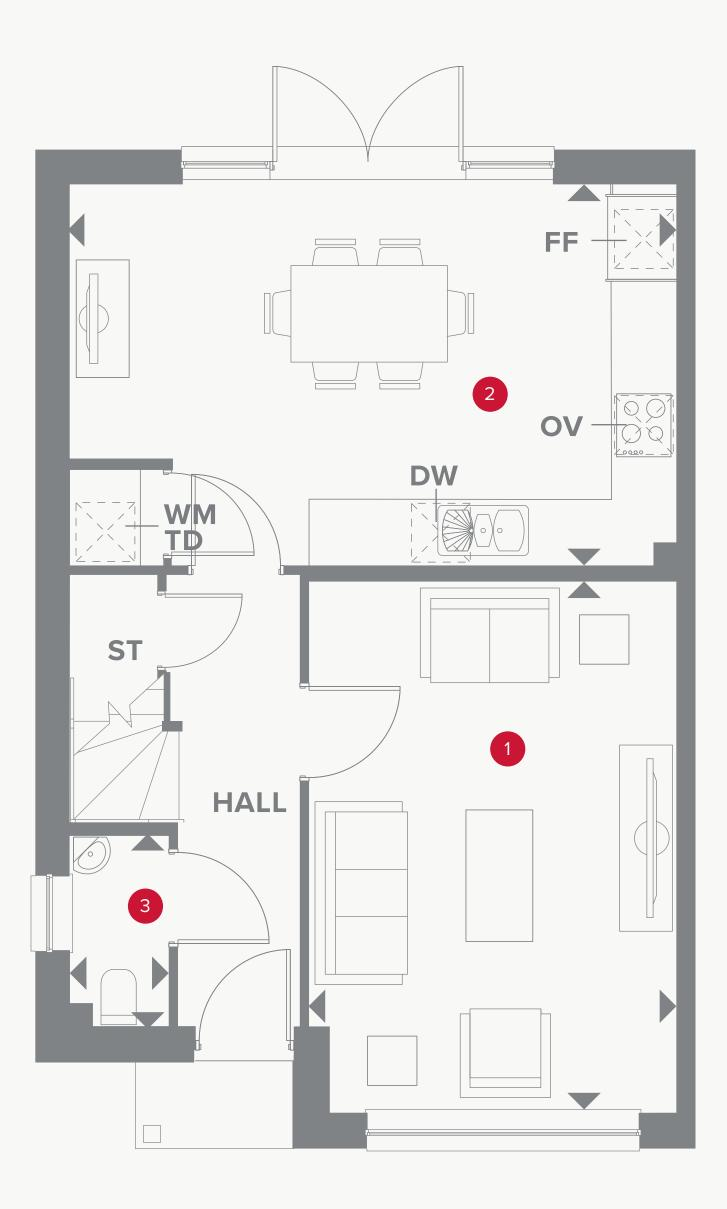




# THREE BEDROOM HOME







## THE LETCHWORTH GROUND FLOOR



15'8" × 11'0"	4.84 x 3.35 m
18'2" × 11'5"	5.53 x 3.47 m
5'10" × 2'11"	1.76 x 0.90 m



#### KEY

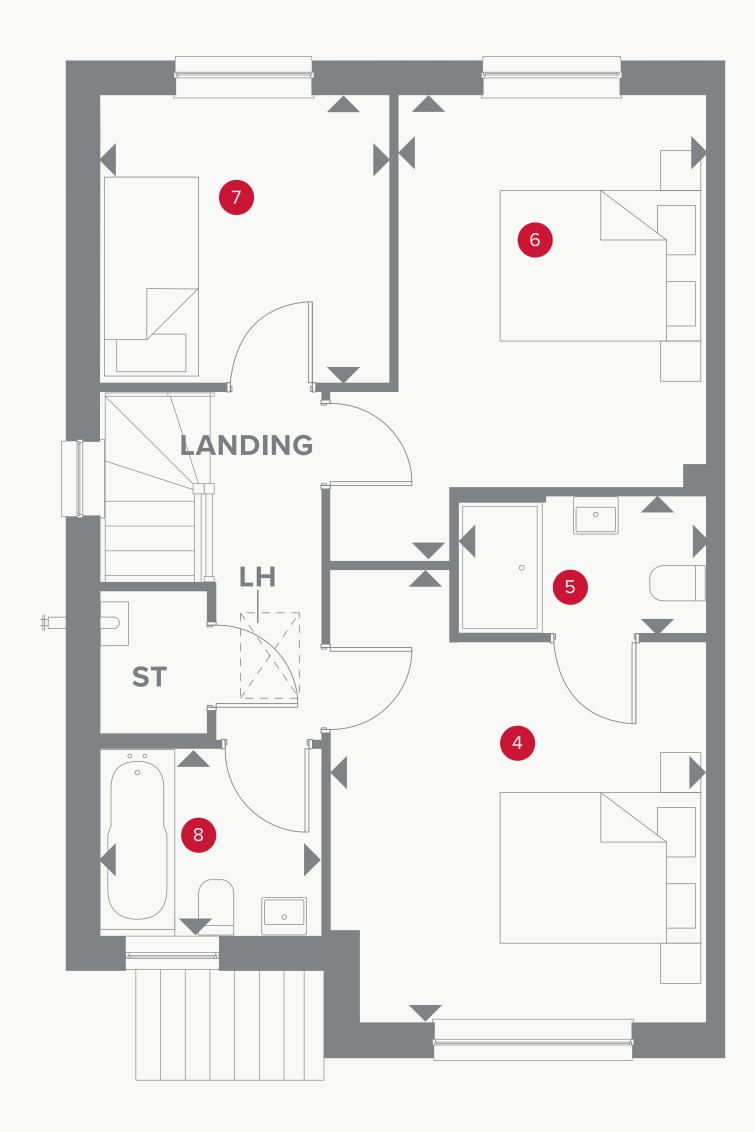
	00	Hob
--	----	-----

- **OV** Oven
- FF Fridge/freezer
- **TD** Tumble dryer space

Dimensions start

- **ST** Storage cupboard
- **WM** Washing machine space
- **DW** Dish washer space






## THE LETCHWORTH **FIRST FLOOR**



11'5"	x 11'3"
7'5"	x 4'1"
11'9"	x 9'3"
8'8"	x 8'7"
6'8"	x 5'7"

3.47 x 3.42 m 2.26 x 1.25 m 3.58 x 2.81 m 2.64 x 2.62 m 2.02 x 1.71 m





### KEY

Dimensions start

**ST** Storage cupboard

LH Loft hatch



Customers should note this illustration is an example of the Letchworth house type. All dimensions indicated are approximate and the furniture layout is for illustrative purposes only. Homes may be 'handed' (mirror image) versions of the illustrations, and may be detached, semidetached or terraced. Materials used may differ from plot to plot including render and roof tile colours. Detailed plans and specifications are available for inspection for each plot at our Sales Centre during working hours and customers must check their individual specifications prior to making a reservation. All wardrobes are subject to site specification. Please see Sales Consultant for further details.

