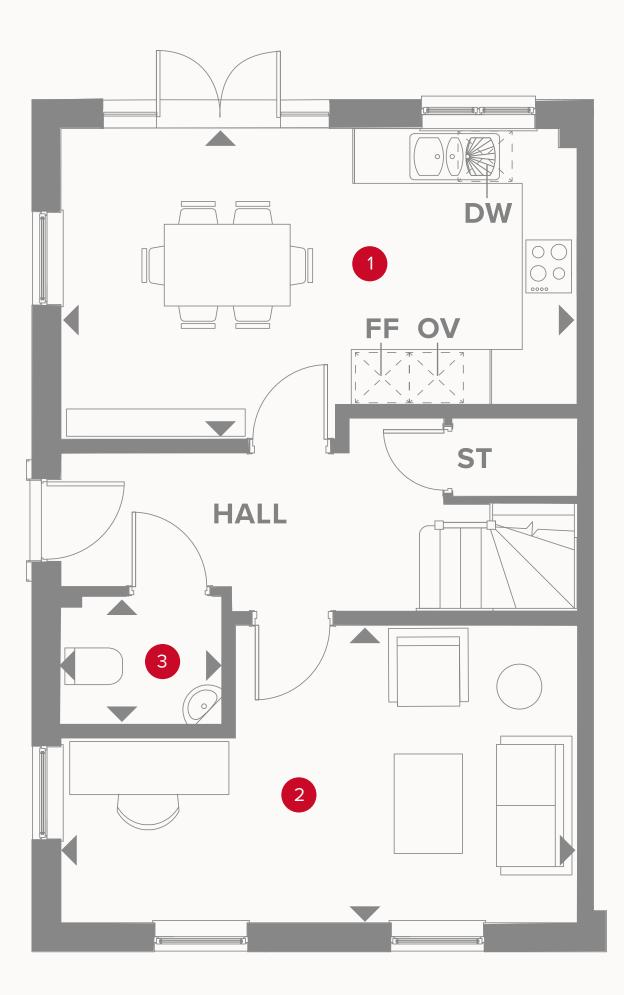




THREE BEDROOM HOME







THE CAVENDISH SEMI GROUND FLOOR



18'6" x 11'2" 18'7" x 10'11" 5'9" x 3'5"

5.65 x 3.40 m 5.66 x 3.32 m

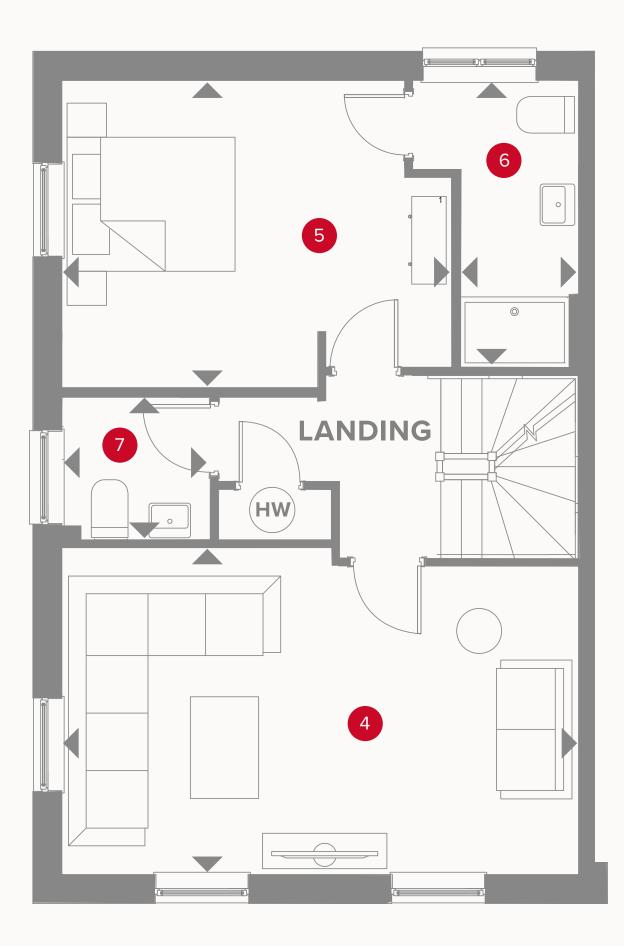
1.76 x 1.05 m





Dimensions startStorage cupboard






THE CAVENDISH SEMI FIRST FLOOR



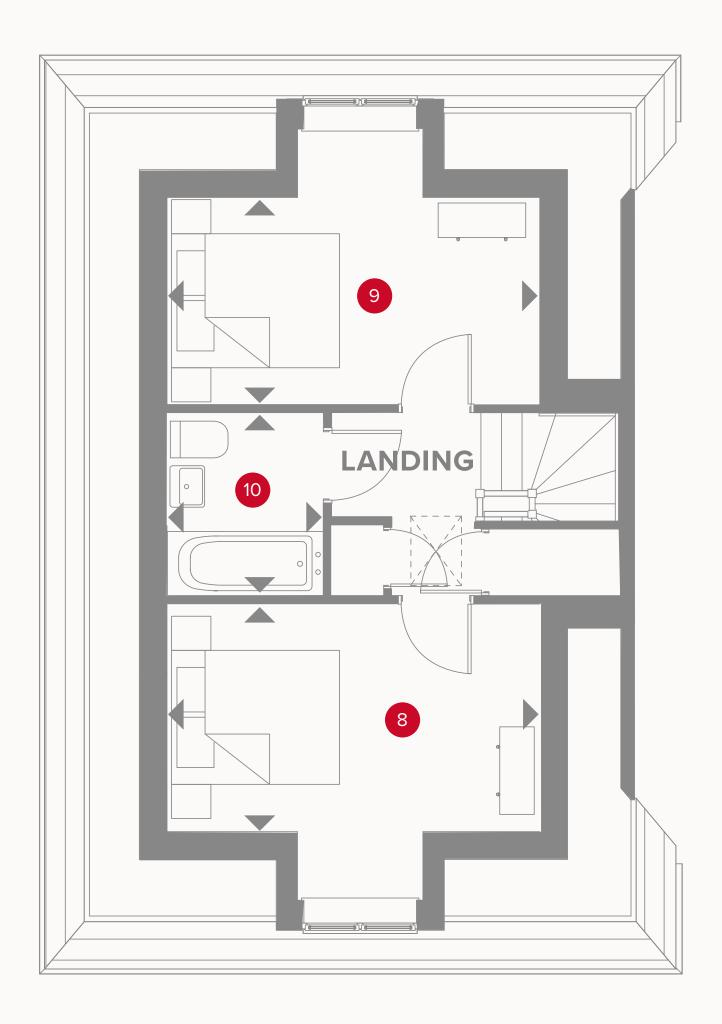
18'6" × 11'9" 14'0" × 11'0" 10'4" × 6'0" 5'4" × 5'2" 5.65 x 3.58 m 4.27 x 3.36 m 3.14 x 1.82 m

1.63 x 1.58 m









THE CAVENDISH SEMI Second Floor

8 Bedroom 2	13'5" x 8'2"	4.08 x 2.50 m
9 Bedroom 3	13'5" x 9'1"	4.08 x 2.27 m
10 Bathroom	6'6" x 5'7"	1.99 x 1.71 m







Customers should note this illustration is an example of the Cavendish Semi house type. All dimensions indicated are approximate and the furniture layout is for illustrative purposes only. Homes may be 'handed' (mirror image) versions of the illustrations, and may be detached, semi-detached or terraced. Materials used may differ from plot to plot including render and roof tile colours. Detailed plans and specifications are available for inspection for each plot at our Customer Experience Suite during working hours and customers must check their individual specifications prior to making a reservation.

