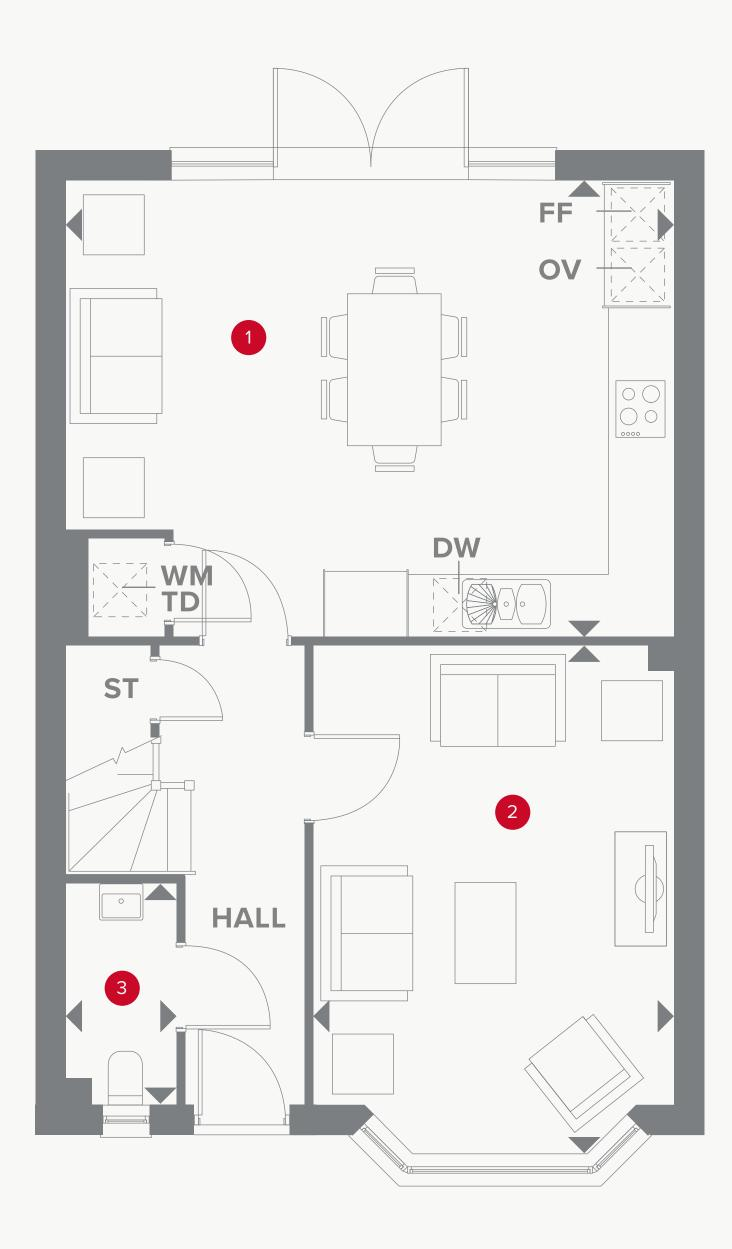




THE STRATEORD FOUR BEDROOM HOME







THE STRATFORD GROUND FLOOR



19'8" × 14'9"

16'4" × 11'6"

7'3" × 3'6"

5.99 x 4.49 m

4.97 x 3.51 m

2.20 x 1.07 m



KEY

Hob

OV Oven

FF Fridge/freezer

TD Tumble dryer space

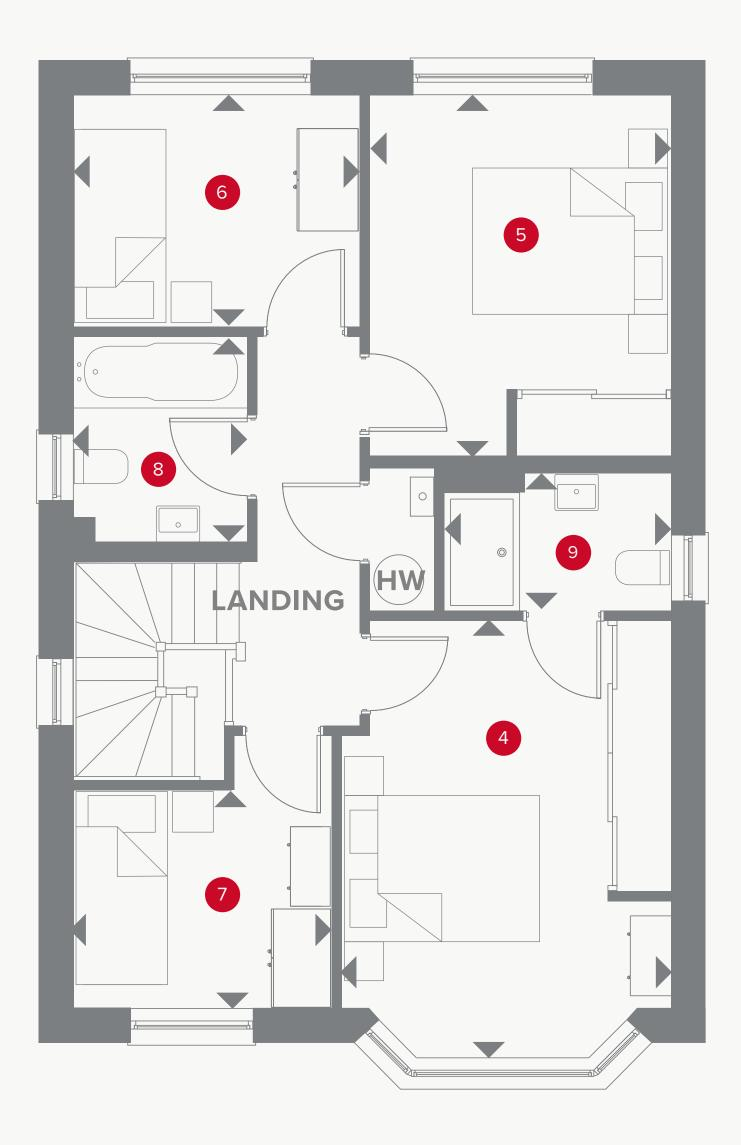
Dimensions start

ST Storage cupboard

WM Washing machine space

DW Dishwasher space






THE STRATFORD **FIRST FLOOR**



14'2" × 10'10"
11'11" × 9'11"
9'5" x 7'8"
8'6" x 7'3"
6'9" x 5'9"
7'6" x 4'7"

4.33 x 3.30 m 3.62 x 3.02 m 2.88 x 2.34 m 2.60 x 2.20 m 2.05 x 1.76 m 2.28 x 1.39 m





KEY

 Dimensions start **HW** Hot water storage



Customers should note this illustration is an example of the Stratford house type. All dimensions indicated are approximate and the furniture layout is for illustrative purposes only. Homes may be 'handed' (mirror image) versions of the illustrations, and may be detached, semidetached or terraced. Materials used may differ from plot to plot including render and roof tile colours. Detailed plans and specifications are available for inspection for each plot at our Sales Centre during working hours and customers must check their individual specifications prior to making a reservation. All wardrobes are subject to site specification. Please see Sales Consultant for further details.

