



# THE MARLOW FOUR BEDROOM DETACHED HOME





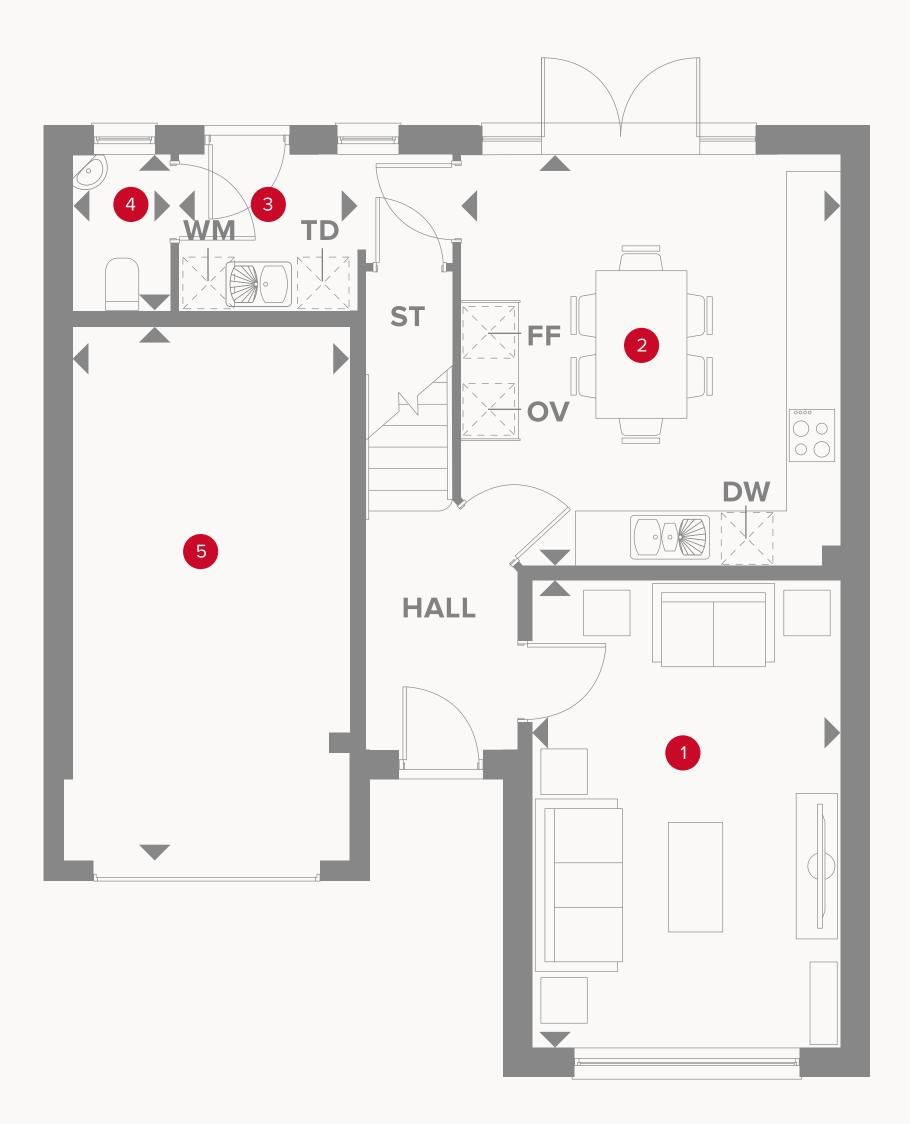




# THE MARLOW FOUR BEDROOM DETACHED HOME







## THE MARLOW Ground Floor

16'10" × 11'1"	5.14 x 3.38 m
14'10" × 13'9"	4.52 x 4.19 m
9'10" x 5'7"	3.00 x 1.71 m
5'7" x 3'6"	1.71 × 1.07 m
19'11" × 10'1"	6.06 x 3.08 m
	14'10" x 13'9" 9'10" x 5'7" 5'7" x 3'6"



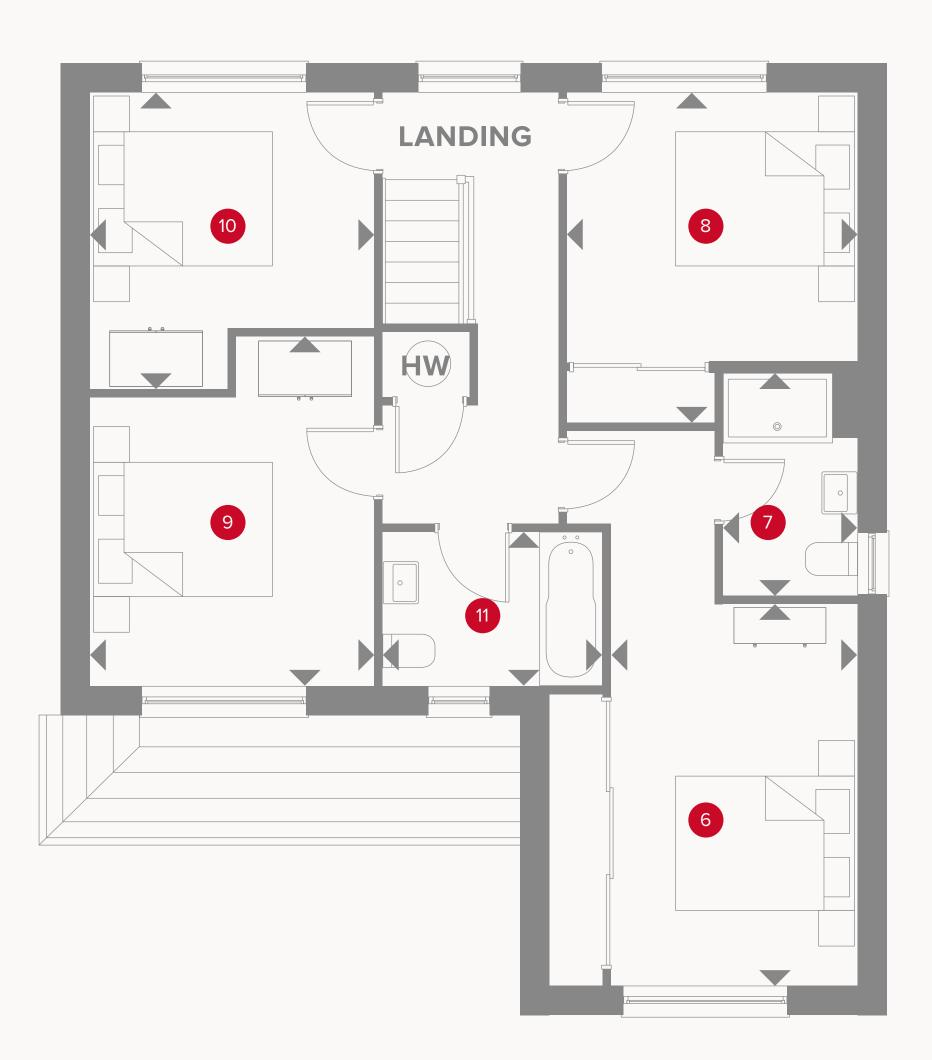


### KEY

Hob
OV Oven
FF Fridge/freezer
TD Tumble dryer space


Dimensions start
 ST Storage cupboard
 WM Washing machine space
 DW Dish washer space





## THE MARLOW FIRST FLOOR

6 Bedroom 1	13'8" x 11'2"	4.17 x 3.41 m
7 En-suite	8'1" × 4'11"	2.46 x 1.50 m
8 Bedroom 2	11'11" × 10'6"	3.63 x 3.21 m
Bedroom 3	12'7" × 10'3"	3.84 x 3.13 m
10 Bedroom 4	10'9" x 10'2"	3.27 x 3.10 m
11 Bathroom	7'3" x 5'7"	2.22 x 1.71 m



#### CONSUMER CODE FOR HOME BUILDERS

www.consumercode.co.uk

Customers should note this illustration is an example of the Marlow house type. All dimensions indicated are approximate and the furniture layout is for illustrative purposes only. Homes may be 'handed' (mirror image) versions of the illustrations, and may be detached, semi-detached or terraced. Materials used may differ from plot to plot including render and roof tile colours. Detailed plans and specifications are available for inspection for each plot at our Customer Experience Suites during working hours and customers must check their individual specifications prior to making a reservation. Computer generated images are for indicative purposes only.



Dimensions startHW Hot water cylinder

