



LETCHWORTH

THREE BEDROOM HOME



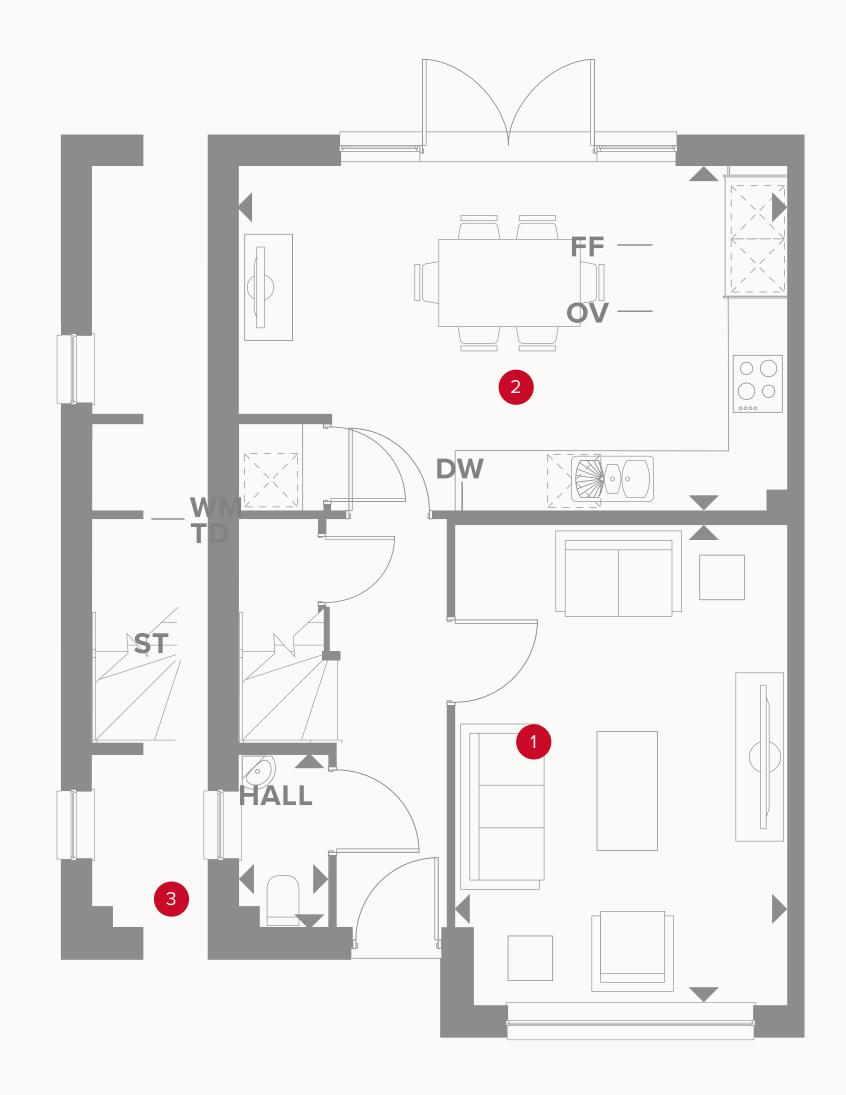




LETCHWORTH

THREE BEDROOM HOME





THE LETCHWORTH GROUND FLOOR

1 Lounge 15'11" x 11'0" 4.84 x 3.35 m

2 Kitchen/ Dining/ 18'2" x 11'5" 5.53 x 3.47 m

3 Cloaks 5'10" x 2'11" 1.76 x 0.90 m





KEY

[∞] Hob

OV Oven

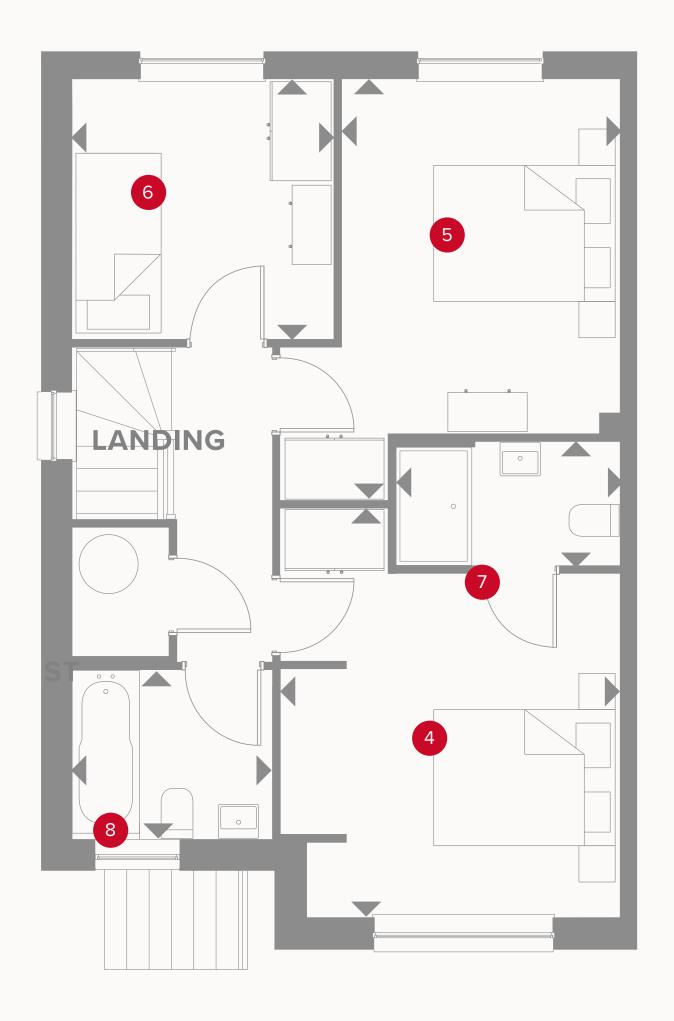
FF Fridge/freezer

TD Tumble dryer space

Dimensions start

ST Storage cupboard

WM Washing machine spaceDW Dish washer space



THE LETCHWORTH FIRST FLOOR


15 5 X 11 5 4.10 X 5.42	4	Bedroom 1	13'5" x 11'3"	4.10 x 3.42 r
-------------------------	---	-----------	---------------	---------------

5 Bedroom 2 4.25 x 2.81 m 13'9" x 9'3"

6 Bedroom 3 2.64 x 2.62 m 8'8" x 8'7"

7 En-suite 2.26 x 1.25 m 7'5" × 4'1"

8 Bathroom 6'8" x 5'7" 2.02 x 1.71 m





KEY

■ Dimensions start

ST Storage cupboard



Customers should note this illustration is an example of the Letchworth house type. All dimensions indicated are approximate and the furniture layout is for illustrative purposes only. Homes may be 'handed' (mirror image) versions of the illustrations, and may be detached, semidetached or terraced. Materials used may differ from plot to plot including render and roof tile colours. Detailed plans and specifications are available for inspection for each plot at our Sales Centre during working hours and customers must check their individual specifications prior to making a reservation. All wardrobes are subject to site specification. Please see Sales Consultant for further details.