







ANGMERING






SKILFUL **EXECUTION**

Quality is never an accident, it is always the result of high attention to detail It represents the wise choice of many alternatives









KITCHEN & UTILITY

Kitchen Styles

A range of quality kitchen styles from Symphony. Please see Sales Consultant for details.

Work Surfaces

Laminate worktop as standard- refer to My Redrow for choices. Granite and Silestone options available as an upgrade.

Upstand

Matching above worktops, with stainless Steel splashback behind Hob.

Bowl & Tap


Stainless steel one and a half bowl with mixer tap to housetypes under 1600sqft. Stainless steel double bowl with mixer tap to housetypes over 1600sqft.

Stainless steel single bowl with mixer tap to Utility Room (where applicable.)

Appliances AEG

- AEG 60cm ceramic hob with 4 heat zones to housetypes under 1600sqft.
- AEG 90cm ceramic hob with 6 heat zones to housetypes over 1600sqft.
- AEG Double oven.
- Electrolux 60cm chimney extract to housetypes under 1600sqft.
- Electrolux 90cm chimney extract to housetypes over 1600sqft.
- Zanussi 50/50 fridge freezer to housetypes under 1600sqft.
- Zanussi 50/50 fridge freezer x2 to housetypes over 1600sqft.





INTERIOR

Walls

White Crown emulsion paint.

Internal Doors 2 panel internal moulded door in Satin White paint.

Internal Door Furniture

Polished chrome effect door furniture.

Staircase

41mm Square plain spindles with 90mm square newels in housetypes - see Sales Consultant for details. satin white paint finish complete with light ash hardwood, Walk in wardrobe (where applicable) - shelf and rail or similar.

Ceilings

White Crown emulsion paint.

Central Heating

Air source heat pump as standard. See Sales Consultant for details.

Radiators

Ground floor underfloor wet heating system. First floor electric radiator.

Wardrobes

Goodings wardrobes available as optional upgrade to all included to bed 1 in housetypes under 1600sqft (full carcass upgrade only.) Walk in wardrobe (where applicable) - full carcass to bed 1 in housetypes over 1600sqft.

Phone Point

Phone Point finishes to match electrical accessories in rooms.

TV Point

TV Point finishes to match electrical accessories in room.


Electrical Sockets & Switch Plates

White electrical switch and socket plates together with pendant and batten lighting points. Please refer to drawings for types and location details.



OUR LUXURY SPECIFICATIONS ARE CAREFULLY CONSIDERED **AND BEAUTIFULLY DESIGNED TO MAKE** THE MOST OF YOUR **NEW HOME**

> BATHROOM, EN-SUITE AND CLOAKROOM



Sanitaryware

Ideal Standard in white finish - see Sales Consultant for details.

Wall Tiles

Splash back to basin and full-height tiling around bath, if bath does not have a shower then half-height tiling only.

Towel Rail

Curved towel warmer in chrome effect finish to bathroom and en-suite.

Shower over Bath

Shower valve & screen to be provided above the bath except when there is a separate shower enclosure within the bathroom.

Thermostatic shower valve (as development specification) above the bath including bath screen. Acrylic capped low profile shower tray. Polished chrome effect finish shower door.





EXTERIOR

Fascia & Soffit

uPVC fascia and vented soffit board, in white profile.

Rainwater System

Rainwater half-round gutters and downpipes to be finish in black.

Windows

Sealed double-glazing uPVC windows in white finish with stainless steel easy-clean hinges. Obscure glazing to be provided for all WC and Bathroom windows.

External Doors

GRP primed door with patterned glass. Style of door to be all as indicated on house plan, finished in solid colour externally and white finish internally. Frame to be uPVC. Rear door with patterned glass, finished internally and externally in white.

House Numeral

To front of property on numeral plaque to match the colour of the front door except when white when numeral to be black.

External Lights

Lantern to front entrance in black. Coach Down Lantern to housetypes under 1600sqft. Grande Georgian Lantern to housetypes over 1600sqft.

Garden

Turf to front garden with planting where applicable, refer to landscaping layout for details. Rear Gardens topsoil in accord with NHBC requirements.

Garage

Double power point and lighting pendant to integral and detached garages if access from plot is not through a communal courtyard.

Personnel door available as an optional upgrade. Garage door to be steel up and over door to be painted to match front door.

Door Bell

Black bell push.

Fencing

All plots to receive 1800mm high close board fencing where screen walls are not indicated. All plots to receive 1800mm high timber gate.





A THRIVING **PARTNERSHIP**

Our 'Nature for people' biodiversity strategy was developed alongside our long-standing partners, The Wildlife Trusts. The strategy focuses on three key themes – Nature Gains, Rewilding Lives and Flourishing Legacy with a view to improving people's well-being through nature.

Find out more at redrowplc.co.uk/sustainability

Working in close partnership with





OUR COMMITMENT To home-buyers

Customer charter

At Redrow, we're committed to delivering a quality service throughout the whole home-buying process and beyond. This Customer Charter sets out our commitment to you, our customer.

Full details of our services will be provided to you when you reserve your new Redrow home. We will also comply with the requirements of the New Homes Quality Code, which is displayed in our Customer Experience Suites and Sales Centres. A copy of the Code is also on our website at www.redrow.co.uk

- Please ask a Sales Consultant if you require a printed hard copy.
- We will provide you with full details and clear information about your chosen home.
- We will provide trained and knowledgeable staff to assist you in the home buying process.
- We will be available to answer any questions you may have and will provide you with any relevant contact details.
- We will ensure our services are accessible, meeting differing customer needs to ensure transparency and equality throughout every contact with us.
- We will assist you during the selection of Standard Choices and Optional Extras for your new home.
- We will provide you with health and safety advice to minimise the risk of danger during construction and in the use of your new home after you move in.
- We will provide you with reliable information about the Buildmark Cover, and any other cover from which you may benefit.

- We will keep you fully informed about the completion and occupation of your new home and offer you the ability to visit and view your new home with an accredited person before you move in.
- We will ensure that the functions and facilities of your home are demonstrated to you prior to moving in and that you have access to information to continue to assist with this once you move in.
- •We will inform you about the after-sales service we provide. Our aim is to deal effectively and efficiently with both routine service matters and with any emergencies.
- •We will provide you with details of who to contact if you believe we have not satisfactorily fulfilled our Charter commitments.
- We will always treat our customers with respect and civility and ask that you show our colleagues and working partners the same courtesy. Where necessary to protect our colleagues, we are within our rights to take action which may include limiting or ceasing communication.



WREDROW

OUR REQUIREMENTS AS HOME-BUILDERS

Consumer code

1. ADOPTING THE CODE

1.1 Adopting the Code

Home Builders must comply with the Requirements of the Consumer Code and have regard to good practice guidance.

1.2 Making the Code available

The Consumer Code for Home Builders' Scheme logo must be prominently displayed in Home Builders' sales offices, those of appointed selling agents, and in sales brochures.

All Home Buyers who reserve a Home should be provided with a copy of the Code Scheme with the Reservation agreement.

1.3 Customer Service: before legal completion

The Home Builder must have suitable systems and procedures to ensure it can reliably and accurately meet the commitments on service, procedures and information in the Code.

1.4 Appropriately trained customer service staff

The Home Builder must provide suitable training to all staff who deal with Home Buyers about their responsibilities to them and what the Code means for the company and its directors.

1.5 Sales and advertising

Sales and advertising material and activity must be clear and truthful.

2. INFORMATION - PRE-CONTRACT

2.1 Pre-purchase information

Home Buyers must be given enough pre-purchase information to help them make suitably informed purchasing decisions.

In all cases this information must include:

- a written Reservation agreement;
- an explanation of the Home Warranty cover;
- a description of any management services and organisations to which the Home Buyer will be committed and an estimate of their cost;
- the nature and method of assessment of any event fees such as transfer fees or similar liabilities.

Also, if a Home is not yet completed, the information must include:

- a brochure or plan illustrating the general layout, appearance and plot position of the Home;
- a list of the Home's contents;
- the standards to which the Home is being built.

2.2 Contact information

Home Buyers must be told how their questions will be dealt with and who to contact during the sale, purchase and completion of the Home.

2.3 Warranty cover

Home Buyers must be given accurate and reliable information about the insurance-backed warranty provided on the Home.



1.1 Health and safety for visitors to developments under construction

Home Buyers must be informed about the health and safety precautions they should take when visiting a development under construction.

1.2 Pre-contract information

Home Builders must advise Home Buyers to appoint a professional legal adviser to carry out the legal formalities of buying the Home and to represent their interests.

1.3 Reservation

Home Buyers must be given a Reservation agreement that sets out clearly the

Reservation's terms, including, but not limited to:

- the amount of the Reservation fee;
- what is being sold;
- the purchase price;
- how and when the Reservation agreement will end;
- how long the price remains valid;
- the nature and estimated cost and of any management services the Home Buyer must pay for;
- the nature and method of assessment of any event fees such as transfer fees or similar liabilities.

The Reservation fee must be reimbursed if the Reservation agreement is cancelled. The Home Buyer must be told of any deductions that may be made. While the Reservation agreement is in force, the Home Builder must not enter into a new Reservation agreement or sale agreement with another customer on the same Home.

1. INFORMATION – EXCHANGE **OF CONTRACT**

1.1 The contract

- Contract of sale terms and conditions must: • be clear and fair:
- comply with all relevant legislation;
- clearly state the contract termination rights.
- **1.2 Timing of construction, completion** and handover

The Home Buyer must be given reliable and realistic information about when construction of the Home may be finished, the date of Legal Completion, and the date for handover of the Home.

1.3 Contract termination rights

The Home Buyer must be told about their right to terminate the contract.

1.4 Contract deposits and pre-payments The Home Builder must clearly explain how Home Buyers' contract deposits are protected and how any other pre-payments are dealt with.

2. INFORMATION - DURING OCCUPATION

2.1 After-sales service

The Home Builder must provide the Home Buyer with an accessible after-sales service, and explain what the service includes, who to contact, and what guarantees and warranties apply to the Home.

2.2 Health and safety for Home Buyers on developments under construction Home Buyers must be told about the health and safety precautions they should take when living on a development where building work continues.

3. COMPLAINTS AND DISPUTES

3.1 Complaints handling

The Home Builder must have a system and procedures for receiving, handling, and resolving Home Buyers' service calls and complaints. The Home Builder must let the Home Buyer know of this, and of the dispute resolution arrangements operated as part of this Code, in writing. The Home Builder must co-operate with appropriately qualified professional advisers appointed by the Home

3.2 Co-operation with professional advisers Buyer to resolve disputes.





Arundel Road, Angmering, West Sussex BN16 4ET

Discover a better way to live redrow.co.uk



HARVEST RISE

