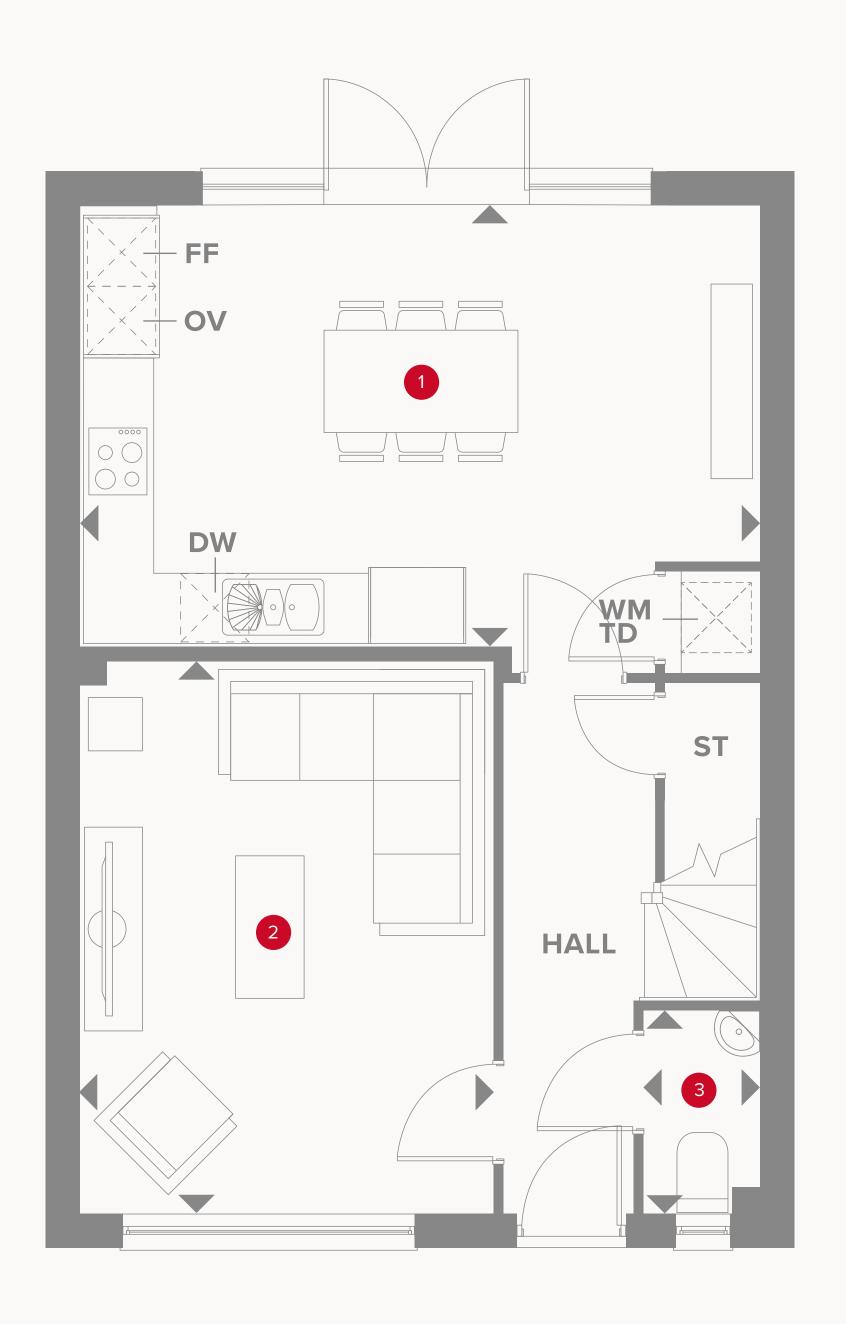




THE WARWICK

THREE BEDROOM DETACHED HOME





THE WARWICK GROUND FLOOR

1 Kitchen/Dining

19'1" x 12'4"

5.77 x 3.73m

2 Lounge

15'7" x 11'8"

4.71 x 3.52m

3 Cloaks

5'8" x 3'3"

1.71 x 0.98m





KEY

Hob

OV Oven

FF Fridge/freezer

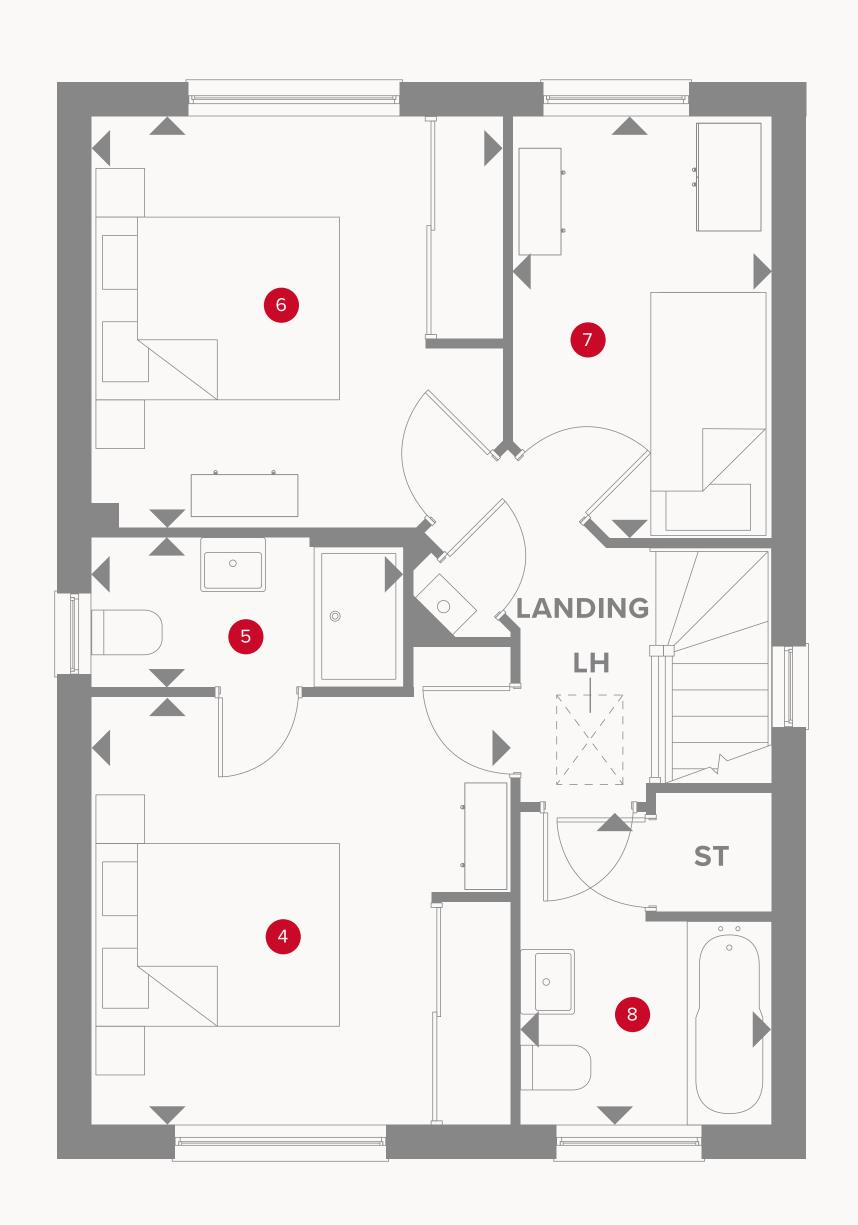
TD Tumble dryer space

Dimensions start

ST Storage cupboard

WM Washing machine space

DW Dish washer space




THE WARWICK FIRST FLOOR

4 Bedroom 1	12'0" x 11'9"	3.63 x 3.5	5r

5	En-suite		8'9" x 4'3"	2.64 x 1.	28r
	LII-Suite		0 3 1 7 3	Z.04 A L	201

7	Bedroom	3 //	11'10" x	7,3"	3 [28		2.1	an	1
4	Dealloon	J /	$I \setminus I \cup X$	/ 3	5.0	\mathcal{O}	X	4.1	911	-

Bathroom		8'9" x 7'0"	
Batiliooili			







Customers should note this illustration is an example of the Warwick house type. All dimensions indicated are approximate and the furniture layout is for illustrative purposes only. Homes may be 'handed' (mirror image) versions of the illustrations, and may be detached, semi-detached or terraced. Materials used may differ from plot to plot including render and roof tile colours. Detailed plans and specifications are available for inspection for each plot at our Sales Centre during working hours and customers must check their individual specifications prior to making a reservation. Computer generated images are for indicative purposes only.

KEY

Dimensions start

2.65 x 2.13m

LH Loft hatch