The Cambridge



Four Bedroom Home



From first glance it is clear that the Cambridge has been designed by an architect who understands the dynamics of family life. This substantial property maintains the fine balance between time together and personal space by providing an ideal family area, a comfortable lounge and four bedrooms.

GROUND FLOOR

| LOUNGE | 16'7" x 11'11" | 5.05 x 3.63 m |
|-------------------------------|----------------|---------------|
| KITCHEN/ DINING/ FAMILY | 25'2" x 13'1" | 7.68 x 3.99 m |
| CLOAKS | 5'9" x 4'2" | 1.75 x 1.28 m |

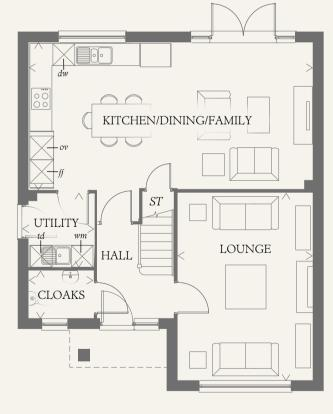
6'7" x 5'9"

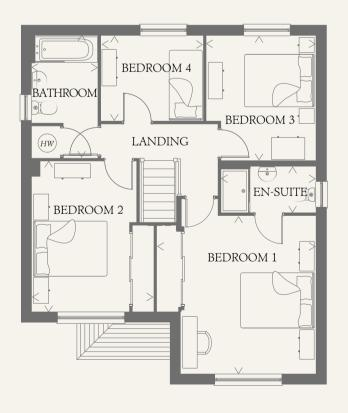
2.01 x 1.75 m

FIRST FLOOR

UTILITY

| BEDROOM 1 | 14'1" x 14'0" | 4.30 x 4.27 m |
|-----------|----------------|---------------|
| EN-SUITE | 8'5" x 4'1" | 2.56 x 1.25 m |
| BEDROOM 2 | 13'4" x 10'10" | 4.06 x 3.29 m |
| BEDROOM 3 | 11'1" x 9'9" | 3.37 x 2.96 m |
| BEDROOM 4 | 9'1" x 7'6" | 2.78 x 2.29 m |
| BATHROOM | 10'10" x 5'10" | 3.30 x 1.77 m |





Customers should note this illustration is an example of the Cambridge house type. All dimensions indicated are approximate and furniture layout is for illustrative purposes only. Homes may be 'handed' (mirror image) versions of the illustrations, and may be detached, semi-detached or terraced. Materials used may differ from plot to plot including render and roof tile colours. Detailed plans and specifications are available for inspection for each plot at our Sales Centre during working hours and customers must check their individual specifications prior to making a reservation.

 $< Denotes \ where \ dimensions \ are \ taken \ from. \ All \ wardrobes \ are \ subject \ to \ site \ specification. \ Please \ see \ Sales \ Consultant \ for \ further \ details.$

KEY

Hob

d Tumble dryer space
Hot water cylinder

Cupboard

ov Oven

ff Fridge/freezerwm Washing machine space

ace

dw Dishwasher space



The Cambridge



Four Bedroom Home



From first glance it is clear that the Cambridge has been designed by an architect who understands the dynamics of family life. This substantial property maintains the fine balance between time together and personal space by providing an ideal family area, a comfortable lounge and four bedrooms.

GROUND FLOOR

| LOUNGE | 16'7" x 11'11" | 5.05 x 3.63 m |
|-------------------------------|----------------|---------------|
| KITCHEN/ DINING/ FAMILY | 25'2" x 13'1" | 7.68 x 3.99 m |
| CLOAKS | 5'9" x 4'2" | 1.75 x 1.28 m |

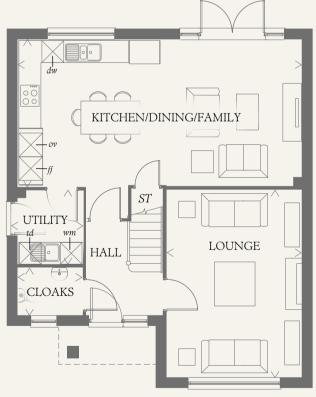
6'7" x 5'9"

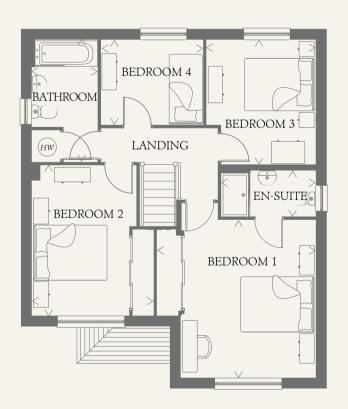
2.01 x 1.75 m

FIRST FLOOR

UTILITY

| BEDROOM 1 | 14'1" x 14'0" | 4.30 x 4.27 m |
|-----------|----------------|---------------|
| EN-SUITE | 8'5" x 4'1" | 2.56 x 1.25 m |
| BEDROOM 2 | 13'4" x 10'10" | 4.06 x 3.29 m |
| BEDROOM 3 | 11'1" x 9'9" | 3.37 x 2.96 m |
| BEDROOM 4 | 9'1" x 7'6" | 2.78 x 2.29 m |
| BATHROOM | 10'10" x 5'10" | 3.30 x 1.77 m |





Customers should note this illustration is an example of the Cambridge house type. All dimensions indicated are approximate and furniture layout is for illustrative purposes only. Homes may be 'handed' (mirror image) versions of the illustrations, and may be detached, semi-detached or terraced. Materials used may differ from plot to plot including render and roof tile colours. Detailed plans and specifications are available for inspection for each plot at our Sales Centre during working hours and customers must check their individual specifications prior to making a reservation.

 $< Denotes \ where \ dimensions \ are \ taken \ from. \ All \ wardrobes \ are \ subject \ to \ site \ specification. \ Please \ see \ Sales \ Consultant \ for \ further \ details.$

KEY

ov Oven

Tumble dryer space

Hot water cylinder

Cupboard

ff Fridge/freezer

wm Washing machine space

dw Dishwasher space

