# The Stratford

# HERITAGE COLLECTION

### Four Bedroom Home



Behind a frontage inspired by the Arts and Crafts movement, the Stratford provides the perfect setting for family life. The generous open plan kitchen/dining area is sure to be the hub of the home whilst the first floor offers four pleasingly sized bedrooms.

#### GROUND FLOOR

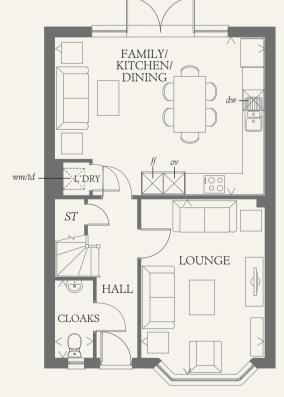
LOUNGE

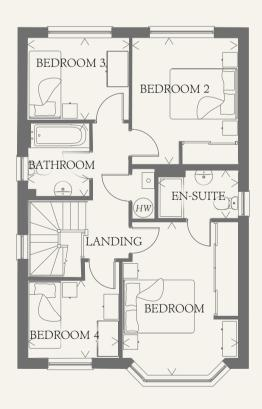
FAMILY/ KITCHEN/ DINING	19'8" x 14'9"	5.99 x 4.49 m
LAUNDRY	3'1" x 2'5"	0.93 x 0.74 m
CLOAKS	7'3" x 3'6"	2.20 x 1.06 m

16'4" x 11'6" 4.97 x 3.51 m

#### FIRST FLOOR

BEDROOM 1	14'3" x 10'10"	4.35 x 3.30 m
EN-SUITE	7'6" x 4'7"	2.28 x 1.39 m
BEDROOM 2	11'11" x 9'11"	3.62 x 3.02 m
BEDROOM 3	9'5" x 7'8"	2.88 x 2.34 m
BEDROOM 4	8'6" x 7'3"	2.60 x 2.20 m
BATHROOM	6'11" x 5'9"	2.10 x 1.76 m





Customers should note this illustration is an example of the Stratford house type. All dimensions indicated are approximate and furniture layout is for illustrative purposes only. Homes may be 'handed' (mirror image) versions of the illustrations, and may be detached, semi-detached or terraced. Materials used may differ from plot to plot including render and roof tile colours. Detailed plans and specifications are available for inspection for each plot at our Sales Centre during working hours and customers must check their individual specifications prior to making a reservation.

 $< Denotes \ where \ dimensions \ are \ taken \ from. \ All \ wardrobes \ are \ subject \ to \ site \ specification. \ Please \ see \ Sales \ Consultant \ for \ further \ details.$ 

KEY

oo Hob

Tumble dryer space
Hot water cylinder

ov Oven

ff Fridge/freezerwm Washing machine space

ST Cupboard

dw Dishwasher space



# The Stratford



## Four Bedroom Home



Behind a frontage inspired by the Arts and Crafts movement, the Stratford provides the perfect setting for family life. The generous open plan kitchen/dining area is sure to be the hub of the home whilst the first floor offers four pleasingly sized bedrooms.

#### GROUND FLOOR

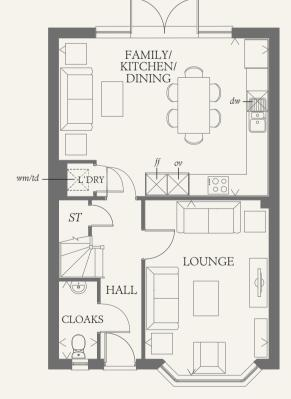
LOUNGE

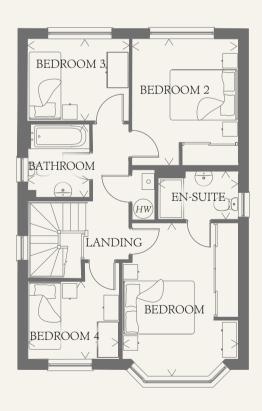
FAMILY/ KITCHEN/ DINING	19'8" x 14'9"	5.99 x 4.49 m
LAUNDRY	3'1" x 2'5"	0.93 x 0.74 m
CLOAKS	7'3" x 3'6"	2.20 x 1.06 m

16'4" x 11'6" 4.97 x 3.51 m

#### FIRST FLOOR

BEDROOM 1	14'3" x 10'10"	4.35 x 3.30 m
EN-SUITE	7'6" x 4'7"	2.28 x 1.39 m
BEDROOM 2	11'11" x 9'11"	3.62 x 3.02 m
BEDROOM 3	9'5" x 7'8"	2.88 x 2.34 m
BEDROOM 4	8'6" x 7'3"	2.60 x 2.20 m
BATHROOM	6'11" x 5'9"	2.10 x 1.76 m





Customers should note this illustration is an example of the Stratford house type. All dimensions indicated are approximate and furniture layout is for illustrative purposes only. Homes may be 'handed' (mirror image) versions of the illustrations, and may be detached, semi-detached or terraced. Materials used may differ from plot to plot including render and roof tile colours. Detailed plans and specifications are available for inspection for each plot at our Sales Centre during working hours and customers must check their individual specifications prior to making a reservation.

 $< Denotes \ where \ dimensions \ are \ taken \ from. \ All \ wardrobes \ are \ subject \ to \ site \ specification. \ Please \ see \ Sales \ Consultant \ for \ further \ details.$ 

KEY

oo Hob

td Tumble dryer space

ov Oven

ff Fridge/freezerwm Washing machine space

dw Dishwasher space

HW Hot water cylinder ST Cupboard

