







The beauty of Burcote Park

is simple — it's situated in such a striking part of the country.

Surrounded by the Northamptonshire countryside, Wood Burcote lies just outside the historic Roman market town of Towcester - a vibrant place flourishing with independent shops, boutiques, tearooms, pubs and restaurants.

Leisurely explore the gorgeous natural landscapes or dip into the town's rich history, with many of the homes and businesses that line Watling Street being Grade II listed. Immerse yourself in the strong community spirit where old happily mixes with new.

Outstanding local schools serve the area and Waitrose, Aldi, Co-op and Tesco cater for all your day-to-day amenities, just a mile and a half away from your new home.

If you fancy nipping out of town, Milton Keynes is 10 miles south and Northampton 8 miles to the north, and you could be in the capital in under an hour, with direct trains to London Euston just a short drive away.

And what if your nature is inclined towards more sporting pursuits?


What if you crave the sound of a supercar engine as well as the wind in the trees? Or your heart pounds to the thud of hooves past the post, as well as the swell of birdsong?

Then this is indeed your natural habitat, with both Silverstone - the world-famous racing circuit and home of British Grand Prix - and Towcester Racecourse right on your doorstep.

The best of both worlds.
And you can make it
your world.







It's amazing how nature resets the balance. Even a short stroll in the open air can make you feel less stressed, energised, even happier.

Imagine waking up to that mindset every day.

Velcome to Burcote Park, Wood Burcote and to our final phase of 77 desirable tomes nestling harmoniously in acrest beautiful Edwardian parkland, where every morning you'll be surrounded by sicturesque open spaces and groves of 10ft-high oak, birch, ash and maple.

The external features and finishes of thes homes have been designed and chose to complement the stunning parklan that surrounds them.

nstead of the endless hum of traffic and being surrounded by dull, lifeless concrete, isn't it time you started to really ive, as nature intended?

BURCOTE PARK

House Finishes

Ibstock Leicester Weathered Red

Leicester Red Stock

Natural Buff Stone

Natural Ironstone

Ibstock Leicester Autumn Multi

Ibstock Marlborough Stock



This plan is indicative and is intended for contract or agreement, nor does it show or wayleaves. For specific details, please liaise directly with our site sales consultant.



The choice is yours...

The 77 spacious 3, 4 and 5-bedroom homes in this final phase are expertly crafted to nestle seamlessly into the stunning natural surroundings of Wood Burcote. Stone cills and timber lintels, beautiful heather roof tiles and stone or brick topped with gorgeous natural slate are paired with an exceptional use of interior space. All that's left is for you to decide. So, which one is going to be yours?



162, 169, 188



PLOT No. 121, 122, 124, 125, PLOT No. 133, 140, 157, 176, 195

BAY

134, 135, 173, 174

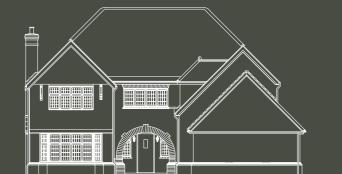
4 BEDROOM HOME

PLOT No. 128, 130, 136, 137, 147, 148, 149, 151, 154, 160, 161, 166, 168, 177



SEQUOIA 5 BEDROOM HOME

PLOT No. 127, 129, 167, 186, 192, 196



PLOT No. 123, 126, 131, 132, 138,

139, 142, 144, 145, 150, 152, 155,

MULBERRY 5 BED DETACHED PLOT No. 182

PLOT No. 143, 158, 159, 163, 165,

171, 172, 181, 187



OAK 5 BED DETACHED PLOT No. 183, 184, 185

PLOT No. 141, 146, 153, 156, 164, 170, PLOT No. 180, 191, 193, 194

175, 178, 179, 189, 190, 197





Holly

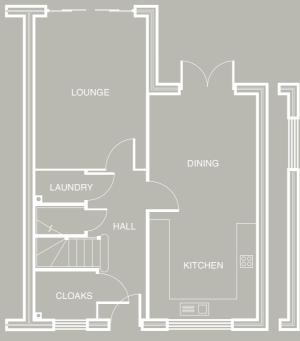
3 BEDROOM HOME

Plot No. 121, 122, 124, 125, 134, 135, 173, 174

It's clear from the first glance that the Holly has been designed for the dynamics of family life, by an architect who understands the fine balance between time together and personal space.

Ground floor plan-

LOUNGE	14'3" X 10'4"	4.34 X 3.16M
KITCHEN/DINING	21'1" X 9'11"	6.44 X 3.00M
CLOAKS	5'8" X 4'6"	1.73 X 1.38M
LAUNDRY	4'7" X 2'11"*	1.40 X 0.90M*





WINDOW Plots 121 on

NOTE: Sloping soffits to first floor. All wardrobes are optional and positions shown are for information only. *Maximum dimension **Please see Sales Consult for further information on floor plans and CGI's.

- First floor plan

BEDROOM 1	13'0"* X 11'9"*	3.98* X 3.58M*
EN SUITE	8'8"* X 4'5"	2.64* X 1.36M
BEDROOM 2	10'7"* X 10'5"	3.22* X 3.18M
BEDROOM 3	10'0" X 7'10"	3.06 X 2.38M
BATHROOM	6'7"* X 6'9"*	2.01* X 2.05M*









Cypress

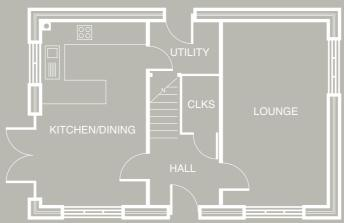
3 BEDROOM HOME

Plot No. 133, 140, 157, 176, 195

This is an excellent home of quality and character, built with pride to offer a solid foundation for family life. The Cypress's design captures the essence of traditional house building.



LOUNGE	18'11" X 10'9"*	5.77 X 3.29M*
KITCHEN/DINING	18'11" X 10'11"	5.77 X 3.33M
CLOAKS	5'7" X 3'8"	1.71 X 1.12M
	5'1" X 3'8"	1.57 X 1.12M





BEDROOM 1	13'9"* X 10'11"*	4.25* X 3.32M*
EN SUITE	10'11"* X 6'7"*	3.32* X 2.05M*
BEDROOM 2	10'9" X 9'5"	3.28 X 2.87M
BEDROOM 3	10'9"* X 9'2"	3.28* X 2.81M
BATHROOM	7'3" X 5'11"*	2.23 X 1.80M*





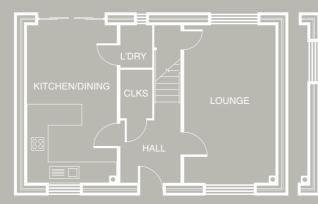








LOUNGE	18'11" X 10'9"	5.76 X 3.29M
KITCHEN/DINING	18'11" X 10'11"	5.76 X 3.33M
CLOAKS	5'7" X 3'8"	1.70 X 1.12M
LAUNDRY	5'1" X 3'8"	1.56 X 1.12M





BEDROOM 1	14'8"* X 10'11"*	4.45* X 3.32M*
EN SUITE	10'11" X 5'11"*	3.32 X 1.80M*
BEDROOM 2	10'9"* X 9'2"	3.28* X 2.81M
BEDROOM 3	10'9" X 9'5"	3.28 X 2.86M
BATHROOM	7'3" X 5'11"*	2.22 X 1.80M*

Rowan

3 BEDROOM HOME

BURCOTE PARK

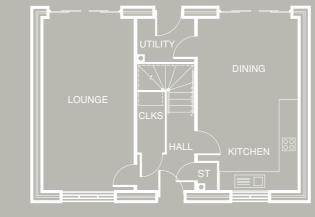
Plot No. 143, 158, 159, 163, 165, 171, 172, 181, 187

Quality doesn't have to be complicated. Sometimes, the simplest things have an undeniable elegance and charm, as you'll discover in the spacious Rowan.











I	First floor pla	in —
BEDROOM 1	12'7"* X 11'11"*	3.84* X 3.64M*
EN SUITE	6'5" X 5'2"*	1.97 X 1.59M*
BEDROOM 2	12'7"* X 11'0"	3.84* X 3.35M
BEDROOM 3	10'8"* X 7'2"*	3.26* X 2.18M*
BEDROOM 4	12'0"* X 7'1"*	3.65* X 2.17M*



4 BEDROOM HOME

BURCOTE PARK

Plot No. 123, 126, 131, 132, 138, 139, 142, 144, 145, 150, 152, 155, 162, 169, 188

A substantial family home that is as dependable as it is solid, with the elegant design making the most of the space available to provide ample room for today's family lifestyle, the Maple makes living so much simpler.









Cedar

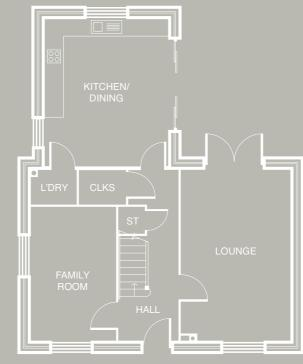
4 BEDROOM HOME

Plot No. 141, 146, 153, 156, 164, 170, 175, 178, 179, 189, 190, 197

Quality doesn't have to be complicated. Sometimes, the simplest things have an undeniable elegance and charm, as you'll discover with the beautifully laid out Cedar.

Simple lines make the most of the space, while inspired designs let the life and light flow freely through the heart of the home.

LOUNGE	17'10" X 11'5"	5.42 X 3.48M
KITCHEN/DINING	15'0" X 13'0"	4.57 X 3.96M
FAMILY ROOM	13'10" X 8'11"	4.23 X 2.72M
CLOAKS	4'9" X 3'7"	1.46 X 1.11M
LAUNDRY	4'10" X 3'7"	1.48 X 1.11M





BEDROOM 1	13'0" X 11'2"*	3.96 X 3.41M*
EN SUITE	9'6"* X 5'9"*	2.91* X 1.75M*
BEDROOM 2	14'10"* X 8'11"	4.51* X 2.72M
BEDROOM 3	11'0" X 7'9"	3.35 X 2.36M
BEDROOM 4	11'0"* X 9'9"	3.35* X 2.97M
BATHROOM	7'10" X 5'9"	2.39 X 1.76M









Bay Lifestyle

3 BEDROOM HOME

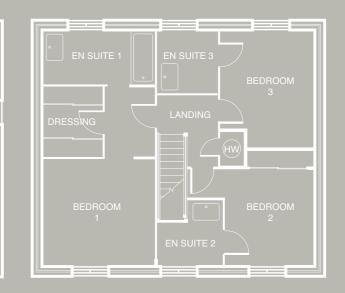
Plot No. 180, 191, 193, 194

Why try to fit your life into a standard home when you can choose a home that fits your life? The Bay Lifestyle may boast traditional double-fronted style on the outside, but inside its light-filled, modern, open-plan spaces are perfectly in tune with 21st-century luxury living ideals.

Ground floor plan

LOUNGE	12'1" X 14'7"	3.70 X 4.49M
KITCHEN	10'4" X 13'9"	3.17 X 4.24M
FAMILY/DINING	22'6" X 11'1"	6.89 X 3.37M
CLOAKS	6'9" X 4'0"	2.09 X 1.22M
	6'9" X 6'8"	2.09 X 2.07M





CORNER VARIATION Plot 1

NOTE: Sloping soffits to first floor. All wardrobes are optional and positions shown are for information only. *Maximum dimension **Please see Sales Consult for further information on floor plans and CGI's.

\mathbf{r} its state \mathbf{p}		
BEDROOM 1	12'3" X 11'9"	3.74 X 3.62M
EN SUITE 1	12'3" X 6'2"	3.74 X 1.88M
DRESSING	6'7" X 7'4"	2.05 X 2.27M
BEDROOM 2	9'8" X 12'9"	2.98 X 3.94M
EN SUITE 2		2.18 X 2.27M
BEDROOM 3	10'4" X 12'9'	" 3.16 X 3.92M
EN SUITE 3	6'7" X 7'2"	2.00 X 2.19M







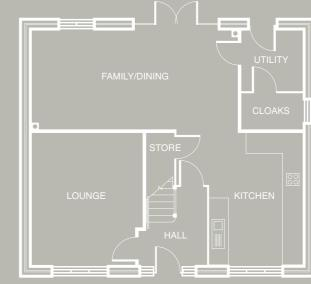
4 BEDROOM HOME

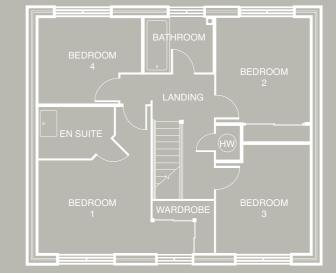


Plot No. 128, 130, 136, 137, 147, 148, 149, 151, 154, 160, 161, 166, 168, 177

Generously proportioned and superbly designed, the Bay has the perfect balance of shared rooms and personal space that is essential as your family gets older and more independent.

CLOAKS 6'8" X 6'8" COUNCE From 14'6" X 12'0"* 4.43 X 3.65M* 4.43 X 3.15M 6.84 X 3.33M 2.04 X 1.20M





NOTE: Sloping soffits to first floor. All wardrobes are optional and positions shown are for information only. *Maximum dimension **Please see Sales Consult for further information on floor plans and CGI's.

First floor plan		
BEDROOM 1	16'2"* X 12'2"	4.92* X 5.81M*
EN SUITE	7'3" X 5'5"	2.20 X 1.65M
BEDROOM 2	13'7"* X 10'4"*	4.13* X 3.14M*
BEDROOM 3	12'1"* X 10'4"*	3.69* X 3.14M*
BEDROOM 4	12'2"* X 9'6"	3.71* X 2.89M
BATHROOM	7'7" X 6'1"	2.31 X 1.86M









Sequoia

5 BEDROOM HOME

Plot No. 127, 129, 167, 186, 192, 196

Beautifully balanced design means that despite its substantial five-bedroom size, the Sequoia retains a sense of proportion and aesthetic integrity. Once inside, you'll discover a home that enhances the living experience for you, your family and all who visit.

Ground floor plan

	LOUNGE	17'1" X 11'5"*	5.20 X 3.48M*
	FAMILY/DINING	20'7"* X 8'10"*	6.28* X 2.70M*
	KITCHEN	14'1" X 10'5"	4.38 X 3.18M
		8'8"* X 5'11"*	2.65* X 1.81M*
	CLOAKS	6'10" X 3'0"	2.06 X 0.93M



First floor plan -

i vist Just Pulli		
BEDROOM 1	12'6" X 10'9"	3.83 X 3.28M
EN SUITE	10'9" X 4'0"*	3.28 X 1.22M*
DRESSING	10'9" X 6'3"	3.28 X 1.90M
BEDROOM 2	12'0"* X 11'7"*	3.67* X 3.55M
BEDROOM 3	11'0" X 10'6"*	3.35 X 3.22M*
BATHROOM	7'8" X 6'4"	2.34 X 1.93M



Second floor plan

BEDROOM 4	14'7" X 11'8"	4.46 X 3.56M
BEDROOM 5	14'7" X 9'9"*	4.46 X 2.98M
SHOWER	6'10"* X 6'1"*	2.09* X 1.86M

NOTE: Sloping soffits to first floor. All wardrobes are optional positions shown are for information only. *Maximum dimensic **Please see Sales Consultant for further information on our fl plans and CGI's.











Mulberry

5 BEDROOM HOME

Plot No. 182

The Mulberry is a handsome home of remarkable refinement that incorporates a host of distinguished design features, putting it in a class of its own for quality and charm. A splendid home of substance, with an unrivalled sense of character and style.













Oak

5 BEDROOM HOME

Plot No. 183, 184, 185

The Oak is every inch the country manor, from the decorative graduated chimney, to the stone cills surrounding the windows.

A substantial home which is the epitome of modern executive living at its best.









NOTE: Sloping soffits to first floor. *Maximum dimension. **Please see Sales Consultant for further information on our floor

My Redrow -My Home, My Way

Find it, personalise it, make to yours the easy way, online with My Redrow.





Every inch of our homes has been carefully designed to include traditional features in harmony with high-spec interiors. And at Burcote Park, these specifications are further complemented by the beautiful scenery around the historic Roman market town of Towcester. From families to first-time buyers and rightsizers, we accommodate all lifestyles in fine style.

Open-plan living spaces form the heart of every home, making our designs perfect for family life. Bringing the outside in, large patio doors allow natural light and air to flood inside. All our bathrooms offer luxurious standards and have an array of designer tiles to choose from for a truly personal touch. Creating your dream kitchen is just as easy, as every one comes with a bespoke blend of finishes and worktops.

The difference is in the detail. Every room, in every home, is packed with plenty of special touches and period features designed to impress, from high ceilings and taller doors to deep skirting boards and large architraves.

We want to make it as simple as possible for you to personalise and buy your dream home, so we've created My Redrow. By joining up, you can easily find our available properties in any location, choose your favourite, book an appointment, handle the legal details, select your décor and even order all those extra-special finishing touches online. Your dream home is just a click away, at myredrow.redrow.co.uk





Burcote Park, Burcote Road, Wood Burcote,
Towcester, Northamptonshire NN12 6JW.
Tel: 01327 272489

Email: ashgardens@redrow.co.uk redrow.co.uk/ashgardens

