

BOURNEMOUTH



CONTENTS

06

Living in Bournemouth

It's everything you would expect from a classic English seaside resort, but so much more besides. With its lively arts scene, café culture and diverse business base, Bournemouth has something for everyone.

26

Getting Around

You don't need to travel far for some of Britain's most glorious scenery, and London is only a couple of hours away.

28

The Summit

A collection of 45 outstanding apartments on a landmark site in the heart of Bournemouth.

52

About Redrow

From large greenfield sites to complex brownfield regeneration schemes, our reputation for highly imaginative design, build quality and customer service is well known.







Welcome to Bournemouth

—A traditional seaside resort that's one of the UK's up and coming financial centres; a university town with a lively arts scene and café culture; a short drive from Poole Harbour and a few miles from the New Forest, with excellent rail and air connections. As some say, one of the happiest places to live in the UK.

That just about sums up Bournemouth and The Summit is perfectly positioned to take advantage of it all, just steps away from the town's award-winning gardens and beaches and a leisurely walk from the town centre and thriving commercial district.

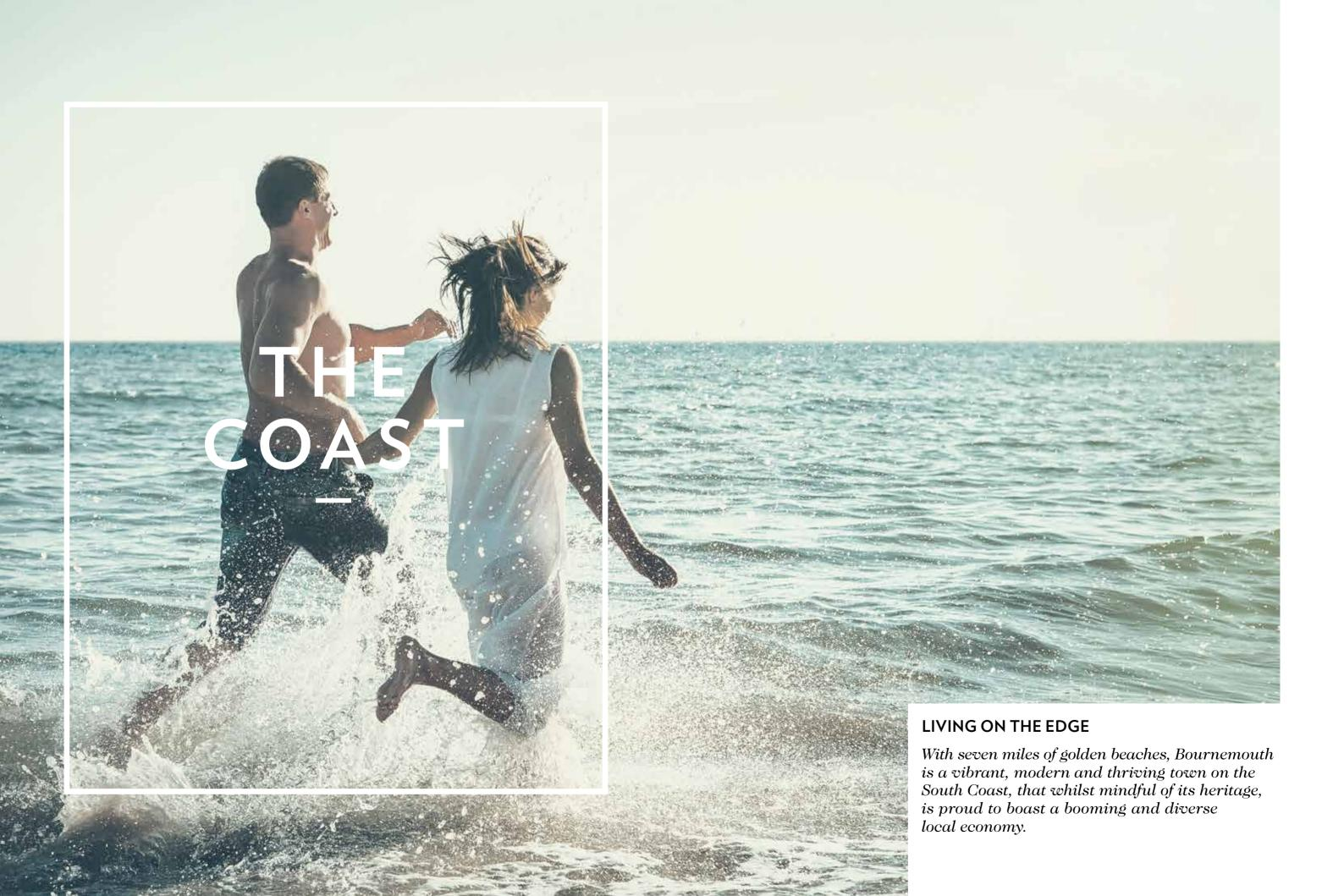
BOURNEMOUTH


LIVING IN

Bournemouth is coastal Britain at its best, as those who already live here know only too well. A university town, it has a vital arts and entertainment scene, great places to eat and drink and excellent shopping.

With access to some of the UK's best coastal and inland scenery, plus first-rate road, rail and air connections, there really couldn't be a better place to live, whether you're new to the town or here already.













01 Bournemouth beach 02 Poole Harbour 03 Building sand castles 04 Bournemouth Pier

Previous page: Bournemouth boasts one of the finest sandy beaches in the UK

____Bournemouth's beaches live up to their long-awarded Blue Flag status, with their nostalgia-inducing beach huts and the Victorian pier with a contemporary twist; a 250m zipwire that flies you over the waves to the shore. The views can also be enjoyed from the numerous clifftop lookouts and from the heights of the iconic Bournemouth balloon.

For something wilder, head a few miles away to the pebble beach fronting the nature reserve of Hengistbury Head or National Trust-owned Studland Bay. A little further, the Jurassic Coast is a magnet for kayakers and coasteerers, Lymington is a world-renowned sailing resort and Poole Harbour, six miles to the west, is the world's second largest natural harbour.



ON YOUR DOORSTEP THE SUMMIT 15

01 Boutique shopping at The Arcade in Bournemouth Town Centre
02 Early evening at Castlepoint Shopping Centre
03 Shoppers enjoying a great day out

Previous page:
Taking time out from the bustle of busy shopping







— For the just-out-of-town experience, Castlepoint is the UK's largest shopping park with many of the region's big name stores. Poole is also an easy shopping trip away and has a large 'John Lewis at Home' store.

Be prepared for the unexpected as well. For example, pay a visit to Southbourne, the town's 'Bohemian' quarter, and you can track down some exceptional vintage, arts and antiques shops as well as creative boutiques.

Bournemouth town centre is where many people from the local area head for a day's shopping, and it's not short on places to eat, drink and relax.

ON YOUR DOORSTEP











____No matter what the time of year there is a wealth of entertainment and events to be enjoyed, from the Poole Harbour Boat Show in the summer to Bournemouth Arts by the Sea Festival in autumn and the Snowdrops at Kingston Lacy in the winter. The town's all-year-round entertainment is further enhanced by the O2 Academy, one of the larger music venues and the Pavilion Theatre which presents stage shows, opera, ballet and comedy gigs. The Bournemouth International Centre

also offers a diverse array of events including world-class artistes and performers.

In addition to Bournemouth's already lively food, drink and entertainment scene, the new West Central Leisure Complex, opening just around the corner in 2016, is promising to be 'the most exciting of its kind' in a decade, offering well-known restaurants, new retail outlets and a 2,000 seat cinema.

01 One of the UK's finest hotels Chewton Glen is close to Bournemouth

02 Bournemouth International Centre, © Bournemouth International Centre courtesy of BH Live

03 Red Arrows, Bournemouth Airshow

04 The Pig at Brockenhurst

05 Fine dining at The Pig on The Beach,

Previous page: Relaxing in the stylish café culture

SPRING

Easter Egg Trail at Kingston Lacy www.nationaltrust.org.uk/kingston-lacy/

Sherborne Abbey Music Festival www.sherborneabbeyfestival.org

Abbotsbury Swannery for the cygnets hatching (May) abbotsbury-tourism.co.uk

Easter Fun on Brownsea Island

www.nationaltrust.org.uk/brownsea-island/ things-to-see-and-do/events

Christchurch Food & Wine Festival (May) www.christchurchfoodfest.co.uk

Bournemouth 7's Festival, West Parley (May) www.bournemouth7s.com

Bournemouth Wheels Festival, Pier Approach (May) www.bournemouthwheels.co.uk

SUMMER

Wimborne Minster Folk Festival (June) www.wimbornefolk.co.uk

Camp Bestival, Lulworth Castle www.campbestival.net

Bournemouth Air Festival www.bournemouthair.co.uk

Poole Harbour Boat show www.sandbanksboatshow.co.uk

British Volleyball Championships www.britishvolleyball.org

Bournemouth Food and Drink Festival www.bournemouth food and drink. co.uk

AUTUMN

Great Dorset Steam Fair, Blandford Forum (September) www.gdsf.co.uk

Bournemouth Marathon Festival (September) www.run-bmf.com

Enchanted Floodlit Gardens, Abbotsbury (October) www.abbotsbury-tourism.co.uk

Bournemouth Arts by the Sea Festival www.artsbournemouth.org.uk

Classic Cars on the Prom www.classiccarsontheprom.com

WINTER

Bournemouth Christmas Festival (December) www.bournemouthchristmasmarkets.com


Pantomimes (December & January) www.atgtickets.com/pantomimes

Kingston Lacey Snowdrops (February) www.nationaltrust.org.uk/kingston-lacy/

Santa Special Swanage Railway (December) www.swanagerailway.co.uk/events/detail/ santa-specials

Bournemouth Lights Festival www.makeitbournemouth.co.uk/gardens-of-light/









<u>**01**</u> Commerce in Bournemouth <u>**02**</u> The Royal Bournemouth is

a major employer in the area **03** Bournemouth University is the town's largest landlord

Previous page: Bournemouth's busy business sector

____Bournemouth has developed a diverse business base which now includes banking, finance and insurance sectors.

Many of the companies listed here have relocated their head offices and operations to the Bournemouth area due to its accessibility, quality of life and the availability of a skilled graduate intake from the local universities.

The Royal Bournemouth and Christchurch Hospitals Trust is also a major employer with around 4,000 members of staff and recognised as one of the top 100 health employers.


With an established and expanding population of both private and public sector professionals and white-collar workers, Bournemouth welcomes an increasing number of property investors, attracted by reliable tenants and the prospect of capital growth.

Businesses in or around Bournemouth:

BAE Systems Barelays Bournemouth University Bournemouth Hospital Cobham Honeywell Analytics JP Morgan Liverpool Victoria Lush Magellan Aerospace Nationwide PruHealth Ryvita Siemens









____To the west lies Poole Harbour, the world's second largest natural harbour, a nature reserve and a haven for almost every water sport imaginable. Studland and Shell Bay offer yet more of the UK's finest beaches and beyond Poole Harbour lies the Jurassic Coast with one of the world's greatest fossil collections, eroded rock formations and spectacular scenery.

To the east is the New Forest, 200 square miles of National Park, that are home to ponies and wild deer and a range of habitats from ancient woodland to open heath, clothed every summer in purple heather.

Tucked away amongst the gloriously rolling Dorset Hills, you'll also find plenty of pretty country villages, stately homes such as Kingston Lacy and ancient monuments like Corfe Castle.

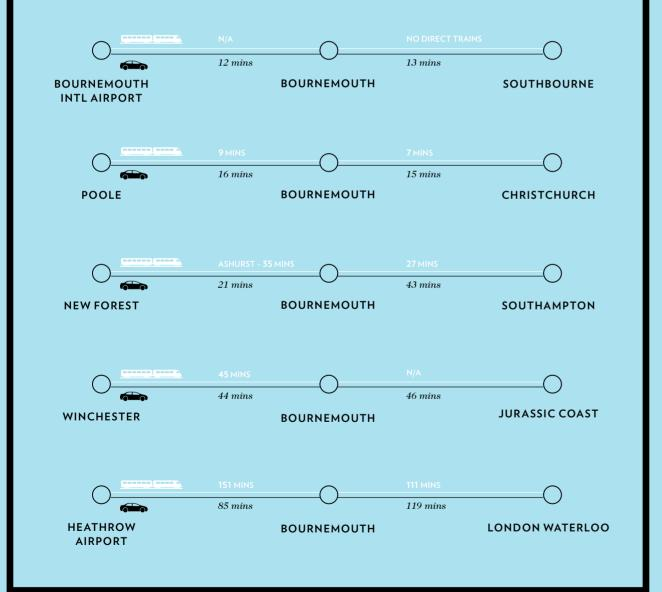




- 01 Poole Harbour
 02 Jurassic Coast, Kimmeridge Bay
 03 Christchurch Priory seen from across the water
 04 A Peacock on Brownsea Island
 05 Lymington's picturesque high street

Previous page: New Forest ponies

GETTING AROUND

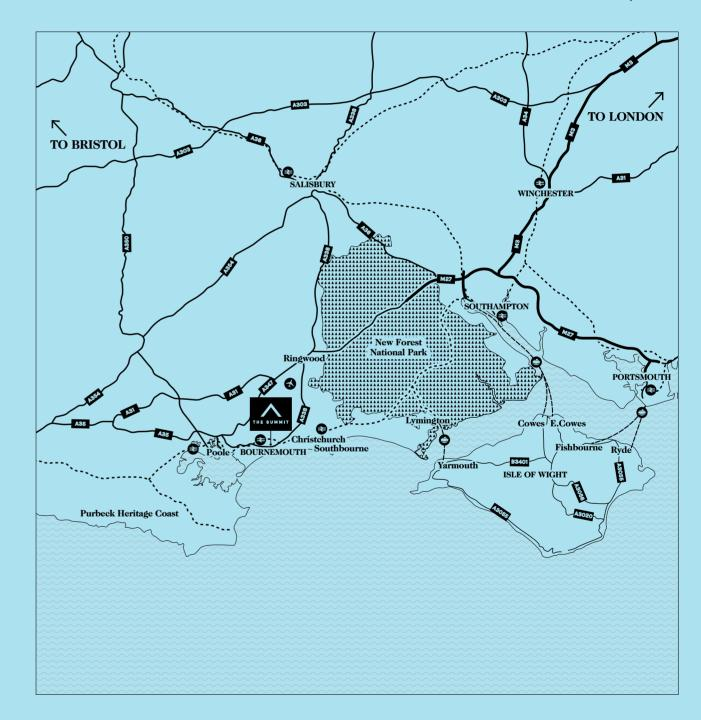


Driving times as per google maps – www.google.co.uk/maps

Bournemouth is perfectly located on the South Coast with easy access to road and rail links connecting it with major towns and cities within the area and beyond.

Well Connected

——For commuters to London, Waterloo is under two hours away with a regular timetable. Services by air and sea are also well covered with Bournemouth International Airport a mere 12 minutes away from The Summit and ferry services to the Channel Islands and France reachable in under 20 minutes by car.



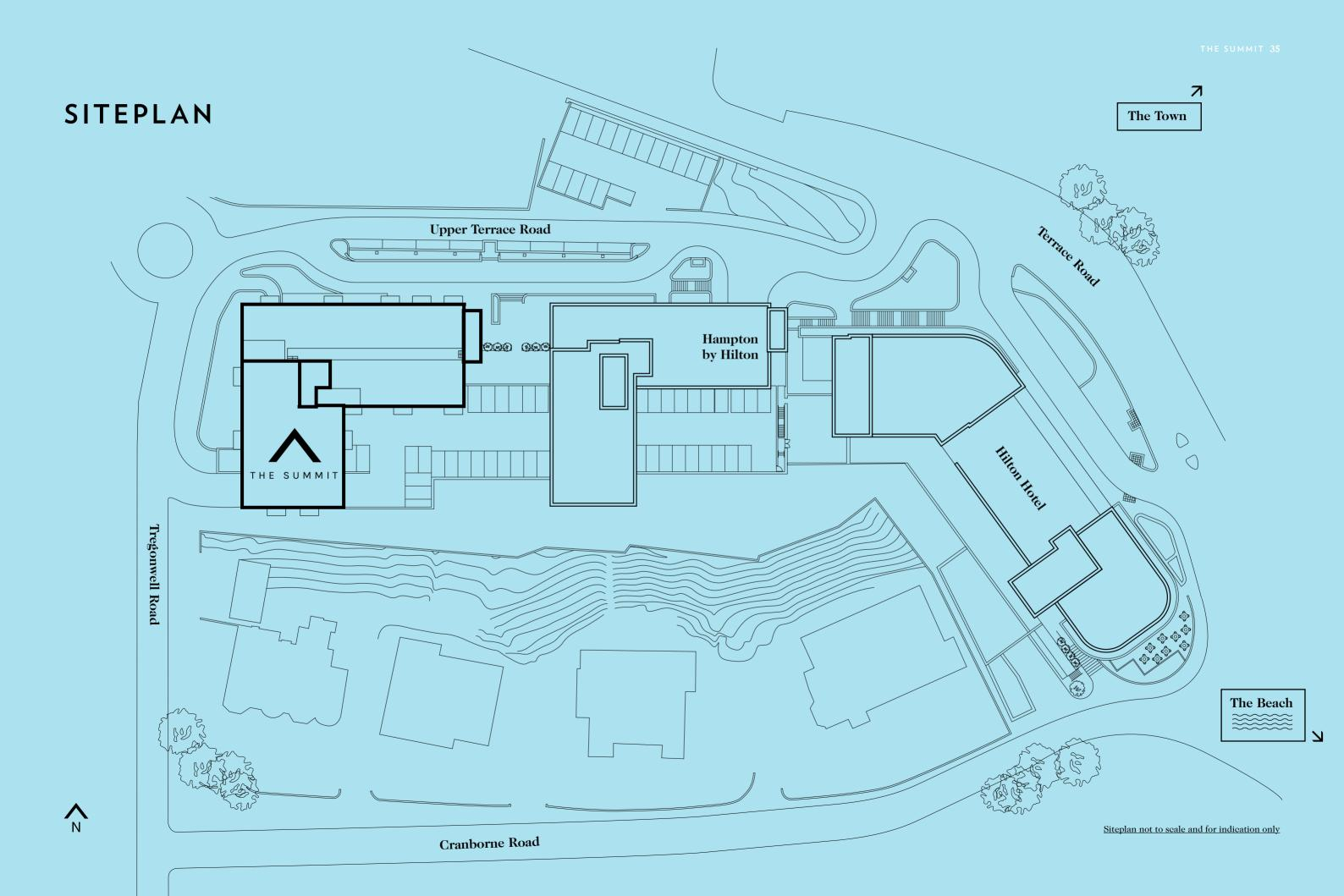
THE SUMMIT

This brand new building boasts an elevated position at the heart of town and dominating the Bournemouth skyline. The Summit comprises just 45 exclusive one, two and three bedroom apartments and is positioned within a wider development alongside 2 new Hilton branded hotels. The Summit is perfectly positioned for work or play. There is easy access to the beach and seafront, while the town and its celebrated entertainment scene are within walking distance.












NEARBY LUXURY

01 A relaxing drink 02 Gym 03 Spa 04 Local fresh food

Previous page: Enjoying the pool









____The Hilton restaurant will offer a range of British inspired dishes incorporating fresh local produce. The Sky Bar will offer a simple menu of smaller dishes, fine wine and cocktails to enjoy while taking in spectacular sea views. The eforea spa will offer massages, facials and other treatments from four treatment rooms, a sauna and steam room and there will also be an indoor swimming pool and fitness centre.

The Hilton hotel will also offer 6 meeting rooms, an elegant ballroom with the ability to host business events and receptions for up to 300 people.

Many of these superb amenities are open to the public whilst the health club is available only to members, and residents of The Summit will enjoy preferential membership opportunities.

INTERIORS AND ESINSPIRATION **Elegant Apartment Living** ____The Summit brings a whole new approach to apartment living within Bournemouth, and this is reflected in its communal areas. Clean lines and a contemporary colour palette create an ambience that is both stylish and sophisticated. The elegant entrance lobby opens into subtly-lit corridors, Computer generated image of lobby area, indicative only with each apartment entered via individually lit, recessed doorways.





INTRODUCING JUST 45 APARTMENTS

____The Summit is a boutique collection of superb one, two and three bedroom apartments, most with balconies which take maximum advantage of the sea and coastal views as well as those towards the town. All of the apartments benefit from underground parking.

Due to the elevated position of The Summit and its proximity to the sea, the floors have been classified by the number of metres they are above sea level, ranging from 32 to 47. This is reflected in the unique apartment numbering.

1 BEDROOM APARTMENTS

[35.02] [35.08] [35.09] [38.19] [41.31] [44.40] [47.45]

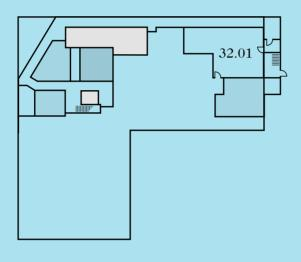
2 BEDROOM APARTMENTS

[32.01] [35.03] [35.04] [35.05] [35.06] [35.07] [35.10] [35.11] [38.12] [38.13] [38.14] [38.15] [38.16] [38.17] [38.18] [38.20] [38.21] [38.22] [38.23] [41.24] [41.25] [41.26] [41.27] [41.28] [41.29] [41.30] [41.32] [41.33] [41.34] [41.35] [44.37] [44.38] [44.39] [47.42] [47.43] [47.44]

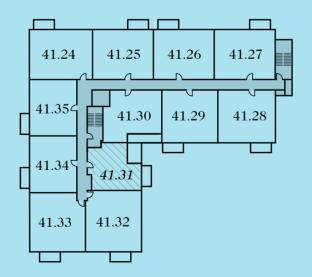
3 BEDROOM APARTMENTS

[44.36] [47.41]

LEVEL 32 - (32 metres above sea level)



LEVEL 41 - (41 metres above sea level)



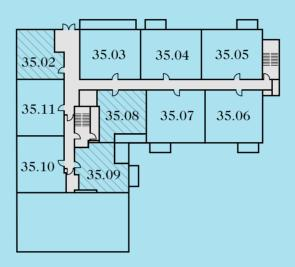
The information contained in this, and accompanying, document is provided for general guidelines only and does not form the whole or any part of any offer, contract or warranty. These particulars should not be relied upon as accurately describing any of the specific matters described by any order. Customers are strongly advised to contact a Redrow Homes representative for further details and to satisfy themselves as to their accuracy.

THE SUMMIT 47

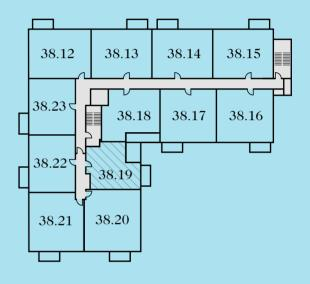




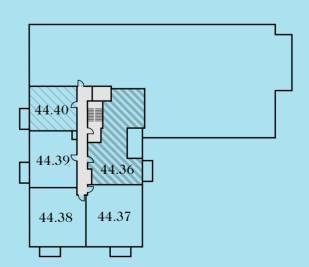
LEVEL 35 - (35 metres above sea level)



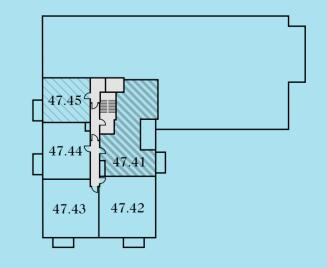
LEVEL 38 - (38 metres above sea level)



LEVEL 44 - (44 metres above sea level)



LEVEL 47 - (47 metres above sea level)





Kitchen

- Fully fitted contemporary Paula Rosa Manhattan kitchen units
- Paula Rosa Manhattan laminated worktops
- AEG electric hob

 Induction & touch control options
 available
- _ Single electric AEG stainless steel oven
- Stainless steel and glass chimney extractor
- _ Fully integrated fridge/freezer
- _ Fully integrated dishwasher
- Fully integrated washer/dryer
 Freestanding if apartment has a laundry cupboard
- Stainless steel 11/2 sink with Pura tap
- _ LED downlights under cupboards

Interior finishes

- _ 'Cambridge' moulded doors finished in Satin White paint
- **–** Fully fitted wardrobes in the Master Bedroom

Bathroom

- Ideal Standard white Concept sphere basin in bathrooms and ensuites
- _ Ideal Standard white Concept bath
- Ideal Standard 'Alto Ecotherm' thermostatic shower valve. Polished chrome effect shower door
- Shower valve and screen provided above bath where no separate shower enclosure is included
- Ideal Standard white Concept sphere WC with Arc dual flush cistern
- Ferroli ladder-style towel warmer in chrome effect finish
- Ceramic floor tiles
- Amtico flooring options available
- HR Johnson wall tiles to splashbacks, full height to bath and showering areas
- _ Shaver socket

Electrical

- White light switches and sockets Additional sockets available
- Pendant or energy efficient batten lamps throughout with LED downlights in the kitchen, bathroom and ensuites only Downlights to all areas available
- Phone and TV point
 Additional phone and TV points
 available
- _ Wiring for Sky satellite

Communal

- _ Audio entry system
- Energy efficient lighting to car park areas and external main entrance doors
- Recessed entry doors to each apartment
- Illuminated door numbers to each apartment.









Your attention is drawn to the fact that it may not be possible to obtain the products as referred to in this specification. In such cases, a similar alternative will be provided. Redrow reserves the right to make these changes as required. Kitchen choices are subject to build stage.

THE FINER DETAILS



MY REDROW

Supporting you through your new home search and purchase. Do it the easy way, online with my Redrow, the earlier you make your choices, the more you will have.

Your personal touch

Simple steps to help you

- _ Style and personalise your new home online, all from the comfort of your own home, any time of day or night.
- _ Confirm your Style and Colour Choices and pay for Optional Extras securely online by credit or debit card.
- _ Use our handy interactive checklists to keep up to date with your legal and financial milestones as you move towards Exchange of Contracts.
- _ Check the build stage progress of your new home.
- _ Find your important home purchase details all in one place in My Documents.

Reserve

Simple steps to help you

- _ Not sure of the next steps? See our handy tips and checklists.
- _ Contact one of our recommended New Build Mortgage Specialists to advise you about the best financial solution for you.
- _ Find a recommended legal expert ones we know and trust to help your home purchase run smoothly.

For your new home

- Take a closer look at the high specification
- telephone appointments using our realtime calendar.






REDROW

Our Customer Commitment Our aim is to provide our customers with a home they are proud of, delivered with the best levels of customer service possible.





- 01 Rockingham View 02 Farnborough Central 03 Kingston Riverside 04 Lymington Shores









A Premium Developer

____From large greenfield sites to complex brownfield regeneration schemes, our reputation for highly imaginative design, build quality and customer service is well known. Never before have these characteristics been more evident than they are at our developments like The Summit, Bournemouth and Lymington Shores, Lymington. We take enormous pride in our homes and our fastidious attention to every last detail shows.

We're proud too that our achievement and 'can do' attitude have been acknowledged with many prestigious awards year after year; namely best Large House Builder at the What House? Awards and our 5-star rating from the Home Builders Federation annual customer satisfaction survey.





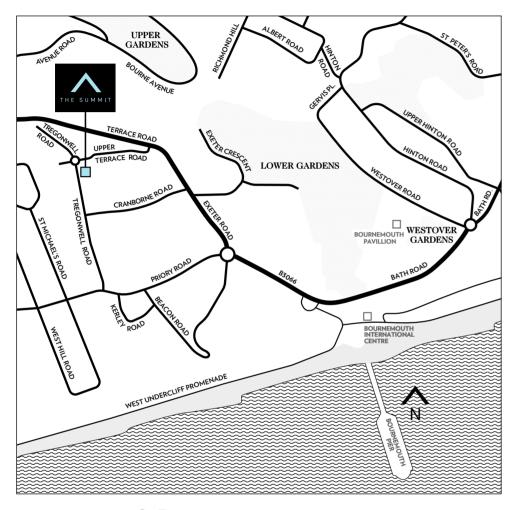








PINPOINT




SAT NAV BH2 5NH

——From London travel south-west on the M3. At Junction 13 take the M27 west (towards Bournemouth). Continue on the M27/A31 until Ringwood where you take the Wessex Way/A338 towards Bournemouth. At the Bournemouth West Roundabout, take the 1st exit onto B3066. At the roundabout, take the 1st exit onto Poole Rd. Continue onto Poole Hill. Continue straight onto Commercial Rd. Continue onto Terrace Rd.

The Summit Apartments Upper Terrace Road Bournemouth Dorset BH2 5NH

T. (0) 1202 020302 thesummit@redrow.co.uk redrow.co.uk/thesummit

The information contained in this, and accompanying documents is provided for general guidelines only and does not form the whole or any part of any offer, contract or warranty. These particulars should not be relied upon as accurately describing any of the specific matters described by any order under the Consumer Protection from Unfair Trading Regulations 2008. Customers are strongly advised to contact a Redrow Homes representative for further details and to satisfy themselves as to their accuracy. All areas and dimensions have been taken from architects plans prior to construction therefore whilst the information is believed to be correct its accuracy cannot be guaranteed and does not form part of any contract. They are not intended to be used for carpet sizes, appliance sizes or items of furniture. Purchasers must therefore rely on their own inspection to verify any information provided. All dimensions are within + or -50mm. Your attention is drawn to the fact that it may not be possible to obtain the products as referred to in the specification. In such cases a similar alternative will be provided and Redrow Homes reserve the right to make these changes as required. Images are representative only, maps are not to scale and show approximate locations only. Computer Generation Images, floorplans and room layouts are indicative only, based on information correct at the time of going to print and may therefore be subject to review and optimisation. Timings are taken from National Rail and Google Maps with train times being the shortest journey shown. The Summit is a marketing name and will not necessarily form part of the approved postal address.



REDROW HOMES SOUTHERN COUNTIES

FIRST FLOOR
WEST WING WATERS EDGE
RIVERSIDE WAY
CAMBERLEY
SURREY GU15 3YL

+44 (0) 1276 854950 WWW.REDROW.CO.UK/THESUMMIT

