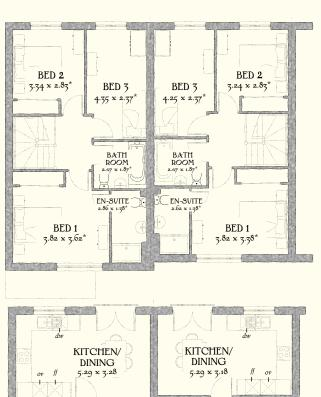


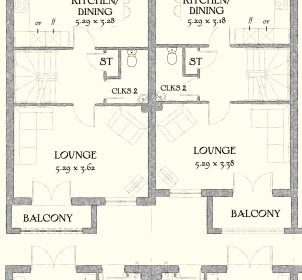


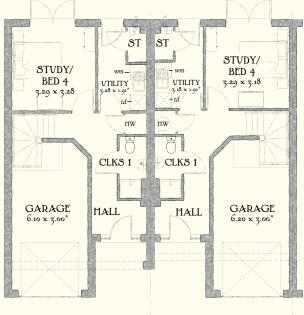




he Kensington three storey home, with its balcony off the main lounge, is a home to help you relax and unwind. The innovative design ensures complete flexibility to suit your lifestyle.







Customers should note this illustration is an example of Kensington housetype. All dimensions indicated are approximate and furniture layout is for illustrative purposes only. Homes may be a 'handed' (mirror image) versions of the illustrations, and may be detached, semi-detached or terraced. Materials used may differ from plot to plot including render and roof tile colours. Detailed plans and specifications are available for inspection for each plot at our Marketing Suite during working hours and customers must check their individual specifications prior to making reservation.

Redrow.co.uk give notice that the property particulars and related information on this site, whilst believed to be accurate, are set as a general outline for guidance only. Intending purchasers should not rely on them as statements or representations of fact, but must satisfy themselves before physical inspection as to their availability, or by physical inspection of the property in question or otherwise as to their accuracy or fit for purpose. Consequently, no information displayed on this site (or linked sites) constitutes or forms part of a contract.

Traditional homes, built the way you remember



1418/1377 SQ FT -FOUR BEDROOM HOME

Reflecting the inspiration of the Arts and Crafts movement and driven by the desire to preserve individuality and craftsmanship.

The New Heritage Collection by Redrow, welcomes everyone in and leaves no-one out.

SECOND FLOOR

Bedroom 1 (End)	12'6" x 11'11"	3.82 x 3.62 m*
Bedroom 1 (Mid)	12'6" x 11'1"	3.82 x 3.38 m*
En-Suite (End)	9'5" x 4'6"	2.86 x 1.38 m*
En-Suite (Mid)	8'7" x 4'6"	2.62 x 1.38 m*
Bedroom 2 (End)	10'11" x 9'3"	3.34 x 2.83 m*
Bedroom 2 (Mid)	10'7" x 9'3"	3.24 x 2.83 m*
Bedroom 3 (End)	14'3" x 7'9"	4.35 x 2.37 m*
Bedroom 3 (Mid)	13'11" x 7'9"	4.25 x 2.37 m*
Bathroom	6'9" x 6'2"	2.07 x 1.87 m*

FIRST FLOOR

Lounge (End)	17'4" x 11'11"	5.29 x 3.62 m*
Lounge (Mid)	17'4" x 11'1"	5.29 x 3.38 m*
Kitchen/ (End) Dining	17'4" x 10'9"	5.29 x 3.28 m
Kitchen/(Mid) Dining	17'4" x 10'5"	5.29 x 3.18 m
Cloaks 2	6'11" x 5'5"	2.12 x 1.64 m*

GROUND FLOOR

Garage (End)	20'0" x 9'10"	6.10 x 3.00 m*
Garage (Mid)	20'4" x 9'10"	6.20 x 3.00 m*
Study/ (End) Bedroom 4	10'10" x 10'9"	3.29 x 3.28 m*
Study/ (Mid) Bedroom 4	10'10" x 10'5"	3.29 x 3.18 m*
Utility (End)	10'9" x 6'3"	3.28 x 1.91 m*
Utility (Mid)	10'5" x 6'3"	3.18 x 1.91 m*
Cloaks 1	8'1" x 3'6"	2.46 x 1.06 m

KEY

OO Hob ov Oven ff Fridge/freezer w/d Washer/Dryer space op Optional wardrobe td Tumble dryer space bw Hot Water Cylinder
*Max dimensions Note: Bedroom dimensions taken into wardrobe recess

