

## COLINDALE GARDENS

LONDON NW9





## WELCOME

WE ARE DELIGHTED TO INTRODUCE THE DIANTHUS COLLECTION TO COLINDALE GARDENS, CONSISTING OF DAHLIA HOUSE, DIASCIA HOUSE, AND DARMERA HOUSE. THIS COLLECTION OF STUDIO, 1 AND 2 BEDROOM APARTMENTS ARE DESIGNED AND FINISHED TO REDROW'S EXEMPLARY STANDARD.

All of the apartments enjoy their own outdoor space, in the form of a balcony or terrace, many overlooking the central podium garden and with spectacular views of the London skyline. Internal layouts feature an open plan living/kitchen/dining space.

Colindale Gardens is a vibrant community in North West London, conveniently located just a short walk from the Northern Line tube station, with access to both the West End and the City. It also benefits from a range of residents' facilities on site, and nine acres of green space.





#### COLINDALE GARDENS IS FAST BECOMING A CONTEMPORARY LOCATION FOR NORTH WEST LONDON.

With its mix of contemporary studio, one and two bedroom apartments Colindale Gardens offers something for everyone whatever stage of life you're at, you will find a home at Colindale Gardens, whether it's your first step on the property ladder, a home for your family, or when you want to downsize to a more convenient way of living.

This very special collection of homes offers peaceful, scenic and landscaped areas rarely seen in London developments, so there will always be somewhere tranquil for you to unwind after a busy day. You'll also enjoy spectacular views over the development and across London, especially in impressive D1, by some distance the tallest apartment block in the area.

There's also an exciting range of amenities on site, including a gym and a 24 hour concierge. There are plans for a new primary school, local shops, cafés and restaurants. Residents enjoy an astonishing amount of green space, with a glorious four acre park, walkways and attractive landscaping. Colindale is undergoing a transformation, with significant investment funding earmarked. Plans will bring new high quality homes, amenities, services, facilities and transport upgrades to both Colindale and the surrounding areas of Brent Cross, West Hendon and Cricklewood.



## ALANDMARK DEVELOPMENT WITH SO MUCH TO OFFER







#### SPACE TO BREATHE

At Colindale Gardens you can enjoy nine new park at the centre.



#### CONTEMPORARY DESIGN

Colindale Gardens has been designed for modern living, with the facilities everyone residents-only gym.



#### REDROW QUALITY

exemplary standards, with a high specification and 10-year LABC guarantee.



#### TRANSPORT UPGRADES

Redrow is committing funds to improving Colindale London Underground station, making getting around by public transport even more convenient. The underground is also now running through the night on Fridays and Saturdays.



#### BETTER ENVIRONMENT

existing neighbourhoods by an improved network of streets and attractive green spaces.



## AN INCLUSIVE

amenities, Colindale Gardens is becoming a



10,000 new homes are to be built in Colindale, including circa 4,100 at Colindale Gardens, while £4 billion is being invested in the regeneration of the Brent Cross and Cricklegarden suburb styling and impressive amount of open green space, including a four-acre park, walkways and landscaping, Colindale Gardens is very much part of this exciting vision for the area.





# THE COLINDALE GARDENS LIFESTYLE

## COLINDALE GARDENS HAS BEEN DESIGNED WITH TODAY'S URBAN LIFESTYLE IN MIND, BRINGING TOGETHER EVERYTHING YOU NEED.

There's a 24 hour concierge, an essential service for busy people, located in the stylish reception area. The residents' gym enables you to work out at your convenience, or relax in the sauna and steam room.

Perhaps most impressive of all are the astounding views, both over the pretty landscaping found throughout the development and of London itself. D1's height, especially, offers some very special vantage points, taking in much of the city's vibrant and ever-changing skyline.

Shops, restaurants, cafés, sports pitches and other residents' facilities will also be on site, making Colindale Gardens a true community and a wonderful place to live.





# BEAUTIFUL GREEN SPACE FOR YOU TO EXPLORE

## AT COLINDALE GARDENS, YOU'LL ENJOY PLENTY OF SPACE TO GET OUTSIDE, GET ACTIVE, OR JUST RELAX SURROUNDED BY NATURE.


There are over nine acres of landscaped grounds to discover, including a four-acre park - the ideal place for games, picnics, a morning run or evening walk. Take in the beautiful blossom of the orchard garden, or enjoy a walk or bike ride along the pathways running through the grounds. With its imaginative design, the woodland adventure play area is an exciting place for children to run free


Back at your home, there's the raised podium garden, with beautiful planting and quiet corners to unwind in. Or spend time with friends on your own private terrace or balcony, designed to extend your living space and connect you with the outdoors.



Show home photography of Colindale Gardens is indicative only.

## MAKING LIFE RUN MORE SMOOTHLY





## THERE ARE SO MANY WAYS THAT COLINDALE GARDENS WILL HELP MAKE YOUR LIFE EASIER, FROM EXERCISING WHEN YOU WANT TO WORKING FROM HOME.

The concierge is on hand 24 hours a day, while the postal box service means your deliveries can be stored securely. Electric car charging points are also located throughout the development for you to use. With a well-equipped gym just a short walk from your front door, you can fit in workouts more easily, helping you feel fitter and more energised.

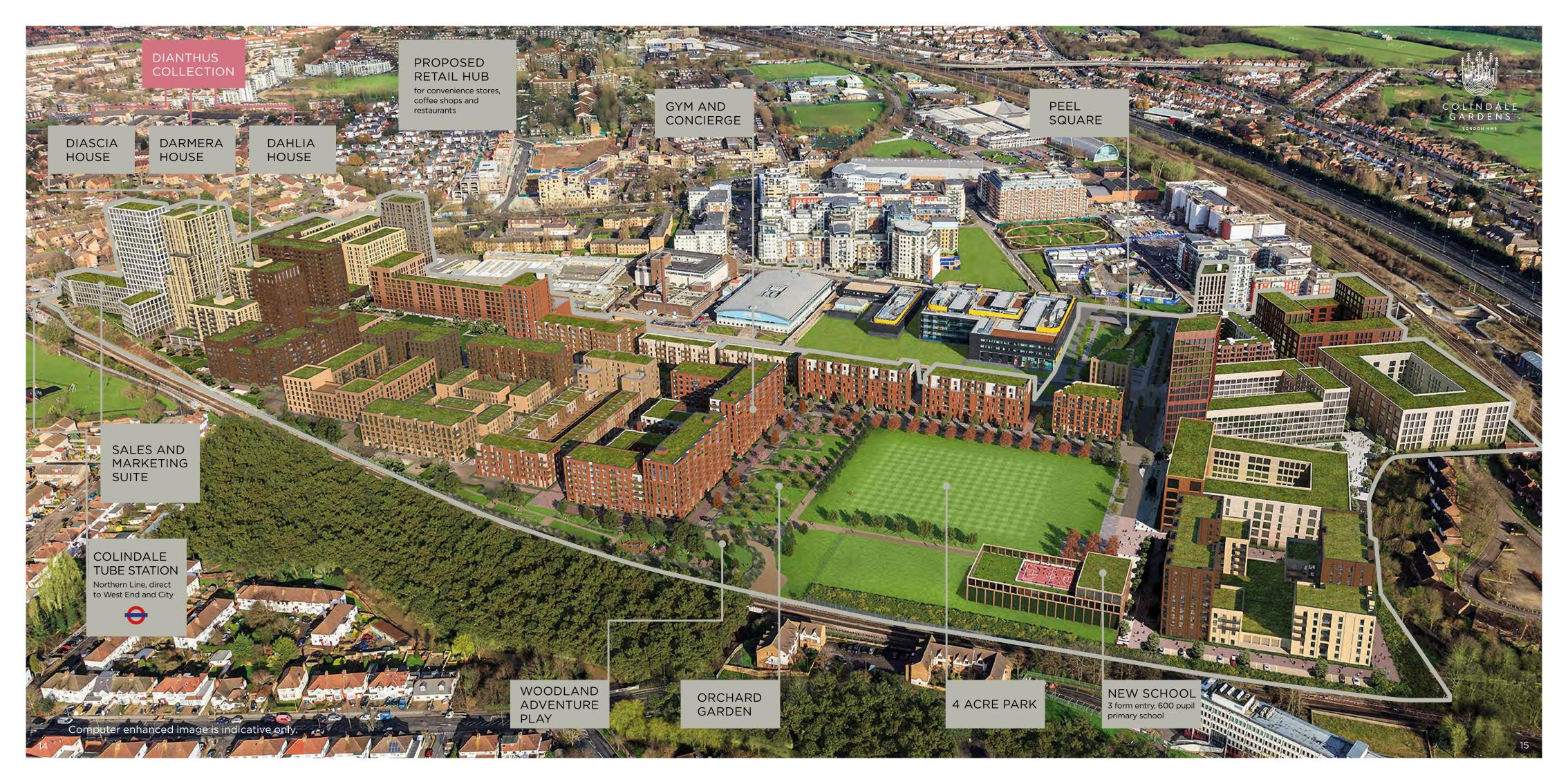
And then there are those truly spectacular views, around the development and across London. There is so much to recommend with these stylish studio, one and two bedroom apartments.

We've teamed up with Sky and Virgin Media to offer an exclusive home broadband package\* to our new home owners for their TV and Ultrafast broadband services. Which means you'll be connected and ready to go from the day you move in.

\* Terms and conditions apply subject to purchaser entering into a separate agreement with the relevant supplier... further charges will apply.







## FAST CONNECTIONS ON YOUR DOORSTEP


## COLINDALE GARDENS HAS EXCELLENT PUBLIC TRANSPORT LINKS, WITH DIRECT ACCESS INTO CENTRAL LONDON.

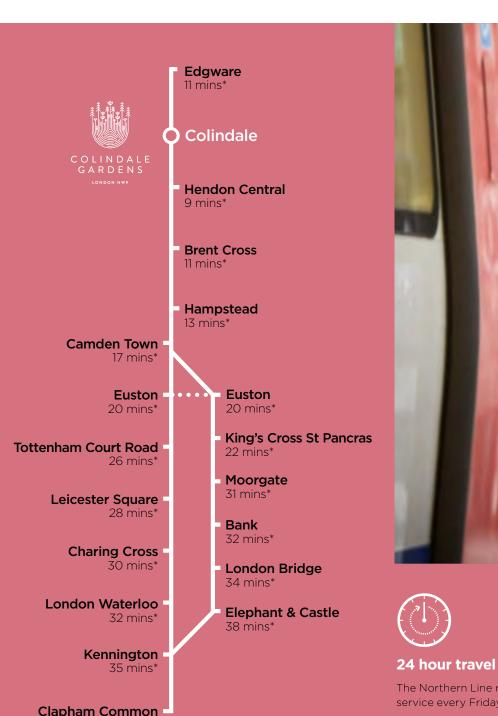
It is located less than five minutes' walk from Colindale London Underground station, in which Redrow is investing in its regeneration programme.

Nearby Mill Hill Broadway station is on the National Rail Network, with Thameslink services running north to Luton and south to St Pancras International. Farringdon is also on this line, which will be part of the forthcoming Crossrail network.

It's just as easy to get out of London as into London from Colindale Gardens. It's under two-and-a-half miles – about six minutes' drive\*\* – from Staples Corner, the interchange for the M1 and A406 North Circular, with links from there to the A1, M40 and M25.

\*Travel times are approximate. Source: tfl.gov.uk \*\*Google Maps









#### International travel

Take the Northern Line to King's Cross St Pancras in just 22 minutes\* for Eurostar trains from St Pancras International. Destinations include Paris, Brussels, Amsterdam and Rotterdam.



#### Key route

As one of London's main tube networks, the Northern Line gives access to all of central London's key destinations in the City, West End and the South Bank.



#### On the road

It's about 6 minutes by car to the M1 Junction 1 and the A406 North Circular. Drivers will be pleased to know that Colindale Gardens has residents' parking† and a car club.

COLINDALE GARDENS

## EDUCATION AT EVERY AGE

## LIVING AT COLINDALE GARDENS GIVES YOU AN EXCELLENT RANGE OF EDUCATIONAL OPPORTUNITIES.

As well as the new on-site primary school, there are several Ofsted rated 'Good' and 'Outstanding' primary and secondary schools in the area. For older students, nearby Middlesex University was rated top modern UK university in the Times Higher Education Young University Rankings in 2019.

Primary		Otsted
Blessed Dominic RC School	2 mins by car	Outstanding (2019)
Sunnyfields Primary School	4 mins by car	Good (2022)
Colindale Primary School	5 mins by car	Good (2023)
Beis Yaakov Primary School	7 mins by car	Good (2019)

## St James's Catholic High School 3 mins by car

High School	3 mins by car	Good (2013)
Kingsbury High School	8 mins by car	Good (2018)





Middlesex University London www.mdx.ac.uk (0.8 miles)

Hendon Central
6 minutes by bus



University College London www.ucl.ac.uk

Nearest tube: Warren Stree
22 minutes



**University of Westminster** 

1,00

Nearest tube: Oxford Circus

www.westminster.ac.uk

School of Oriental and African Studies www.soas.ac.uk

Nearest tube: Russell Square 27 minutes



King's College London www.kcl.ac.uk

Nearest tube: Temple 35 minutes

#### Imperial College London

Imperial College London www.imperial.ac.uk

Nearest tube: South Kensington 39 minutes

Journey times www.tfl.gov.





## THE QUALITY YOU EXPECT FROM REDROW



#### Flexible open plan living layouts

Open plan kitchen, dining and living spaces are ideal for family living and entertaining friends at home.



#### **Carefully chosen**

Our close attention to detail means you will have the best of everything: from kitchen appliances to bathrooms.



#### **Superior finish**

Quality fixtures and fittings and a high specification give these new homes a premium feel.



#### **Customer service**

Always a priority for Redrow, making buying your new home a pleasure.



#### DIASCIA HOUSE IS DESIGNED FOR CONTEMPORARY LIVING, WITH A CHOICE OF 1 AND 2 BEDROOM APARTMENTS.

Interior layouts have been carefully designed to maximise space and flexibility, complemented by a stylish, high quality specification.

Redrow's customary attention to detail can be seen throughout, evident in everything from integrated kitchen appliances to elegant modern sanitaryware, flooring and lighting.





## ASUPERIOR FINISH TO YOUR NEW HOME

#### KITCHEN

#### ELECTRICS

HEATING

- Brushed stainless steel sockets,

#### BATHROOM / EN SUITE

- White semi recessed countertop

#### JOINERY

#### FLOORING


#### COMMUNAL AREAS

- Concierge service<sup>†</sup>

#### GENERAL

#### OPTIONAL EXTRAS<sup>‡</sup>






- \* Location of washer-dryers may vary
- \*\* Parking subject to availability, and extra cost, please liaise with your Sales Consultant for further details
- Δ Doorbell replaces video entryphone to all homes with direct access and not accessible via the communal lobby
- † Concierge centrally located at Colindale Gardens and is payable via the service charge
- Optional extras available, subject to timing, at an additional cost

Your attention is drawn to the fact it may not be possible to obtain the products as referred to in the specification. In such cases, a similar alternative will be provided. Redrow reserve the right to make these changes. Please ask a Sales Consultant for further information.

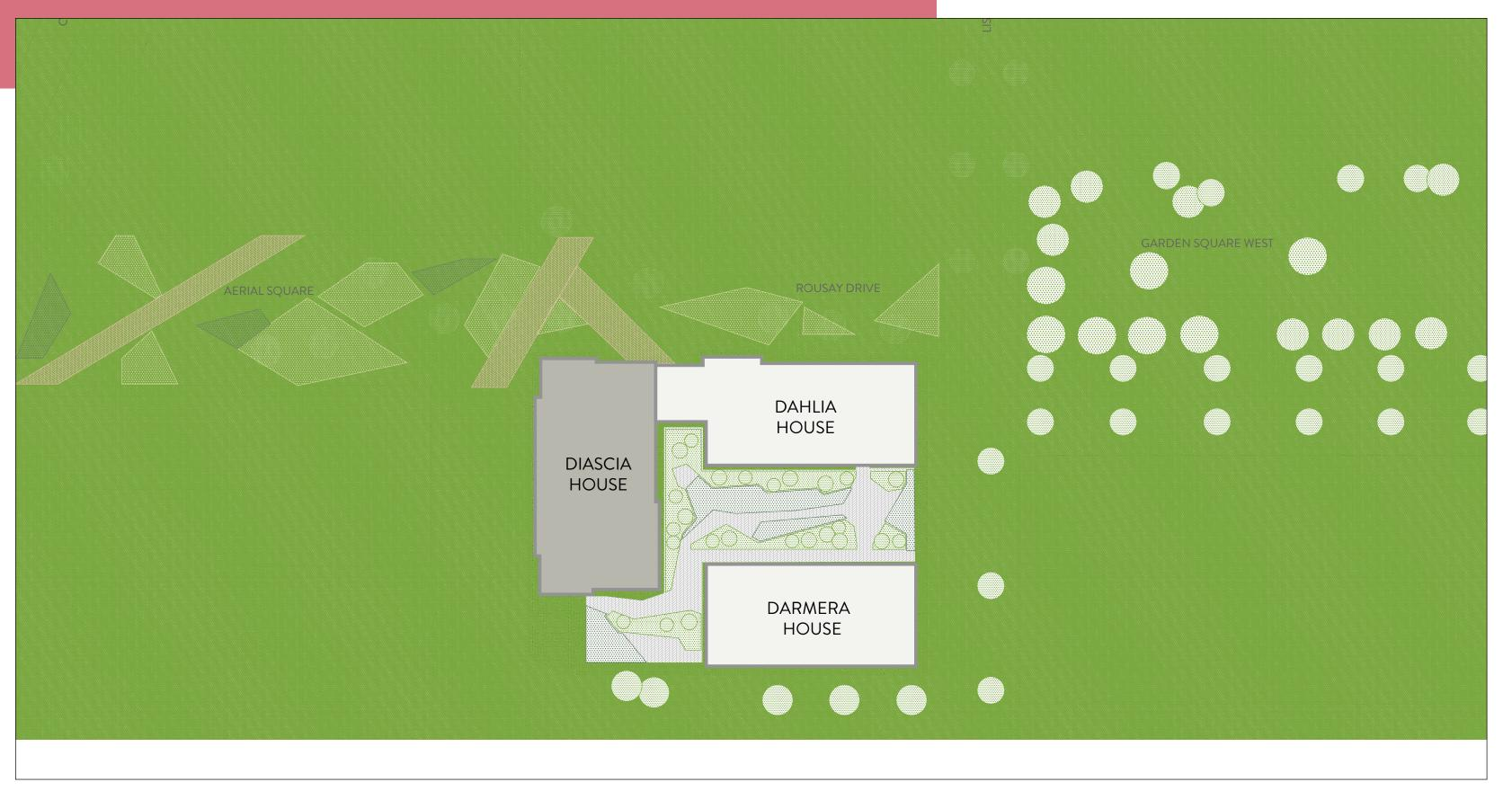




## THE DIANTHUS COLLECTION

SITE PLAN





6

# INTRODUCING DIASCIA HOUSE


A DISTINCTIVE COLLECTION OF 1 AND 2 BEDROOM APARTMENTS, FEATURING A RESIDENTS ONLY LANDSCAPED PODIUM GARDEN.





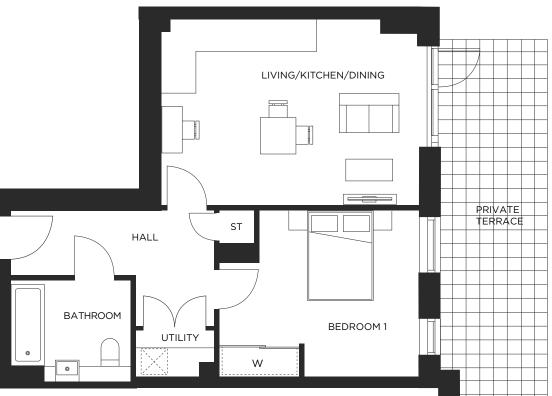
Show home photography of Colindale Gardens is indicative only

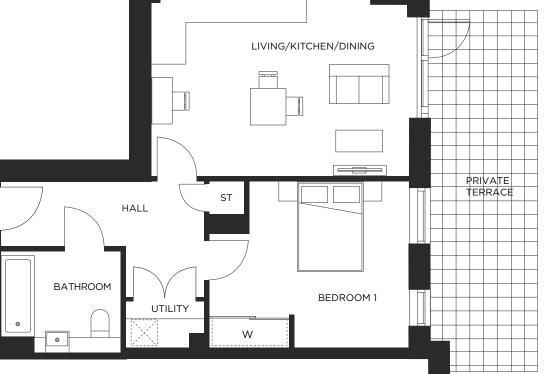


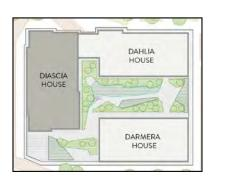


#### APARTMENT TYPE D1-01

PLOT: D1.01.01 1 BEDROOM APARTME	NT	
Living/Kitchen/Dining Bedroom 1	5.71 m x 4.04 m 4.40 m x 3.61 m	18' 9" x 13' 3" 14' 6" X 11' 10"
Total Internal Area	57.9 sq m	624 sq ft

















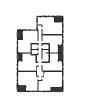






22ND FLOOR















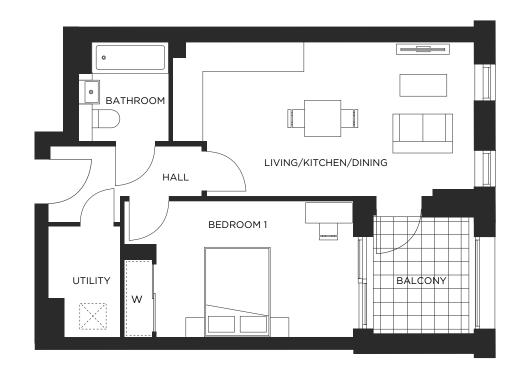
9TH FLOOR

1ST FLOOR

APARTMENT TYPE D1-02

OTS: D1.02.02, D1.03.02, D1.04.02, D1.05.02, D1.06.02, 7.02, D1.08.02, D1.09.02, D1.10.02, D1.11.02, D1.12.02, O2, D1.14.02, D1.15.02

Living/Kitchen/Dining	6.63 m x 3.37 m	21' 9" X 11' 1"
Bedroom 1	5.00 m x 2.95 m	16' 5" X 9' 8"
Total Internal Area	52.6 sq m	566 sq ft







15TH FLOOR

14TH FLOOR

13TH FLOOR

10TH FLOOR

9TH FLOOR

22ND FLOOR

21ST FLOOR

**20TH FLOOR** 

19TH FLOOR

18TH FLOOR

17TH FLOOR

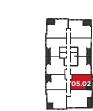
16TH FLOOR



7TH FLOOR



**6TH FLOOR** 

















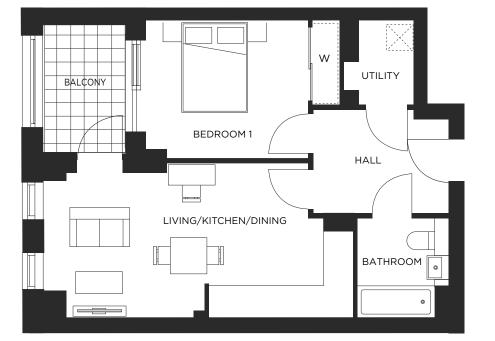


## 1 BEDROOM APARTMENT

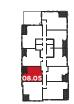
APARTMENT TYPE D1-05



Living/Kitchen/Dining	6.80 m x 3.35 m	22' 4" X 11' 0"
Bedroom 1	4.35 m x 2.95 m	14' 4" X 9' 8"
Total Internal Area	49.5 sq m	534 sq ft







8TH FLOOR





**6TH FLOOR** 

22ND FLOOR 14TH FLOOR







13TH FLOOR



4TH FLOOR







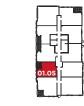








2ND FLOOR



10TH FLOOR

9TH FLOOR

**1ST FLOOR** 



**20TH FLOOR** 

19TH FLOOR

18TH FLOOR

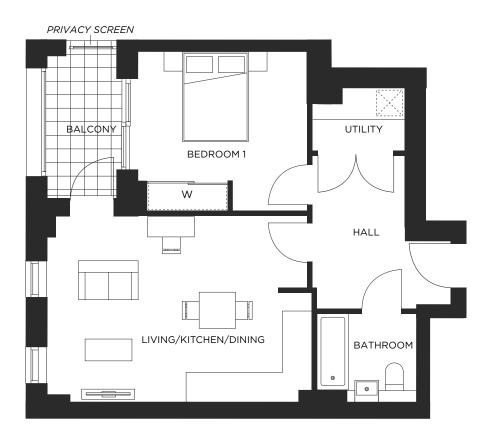
HOUSE

DARMERA

APARTMENT TYPE D1-06

OTS: D1.01.06, D1.02.06, D1.03.06, D1.04.06, D1.05.06, .06.06, D1.07.06, D1.08.06, D1.09.06, D1.10.06, D1.11.06, .12.05, D1.13.05, D1.14.05, D1.15.05, D1.16.04, D1.17.04, .18.04, D1.19.04, D1.20.04, D1.21.04, D1.22.04

Living/Kitchen/Dining	4.05 m x 5.83 m	13' 4'' X 19' 2''
Bedroom 1	3.68 m x 3.46 m	12' 1'' X 11' 4''
Total Internal Area	54.8 sq m	590 sq ft







8TH FLOOR 16TH FLOOR





7TH FLOOR



**6TH FLOOR** 



13TH FLOOR

12TH FLOOR

11TH FLOOR

10TH FLOOR

9TH FLOOR

14TH FLOOR

22ND FLOOR

21ST FLOOR

20TH FLOOR

19TH FLOOR

18TH FLOOR

17TH FLOOR






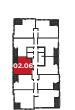
















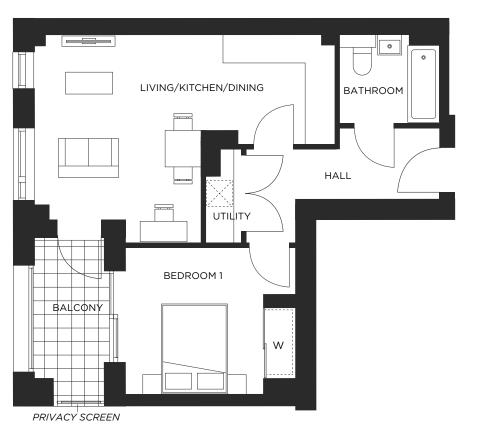
**1ST FLOOR** 

## 1 BEDROOM APARTMENT

APARTMENT TYPE D1-07



Living/Kitchen/Dining	6.60 m x 4.59 m	21' 8" x 15' 1"
Bedroom 1	3.68 m x 3.14 m	12' 1" x 10' 4"
Total Internal Area	49.9 sq m	538 sq ft







8TH FLOOR





14TH FLOOR

**6TH FLOOR** 





















10TH FLOOR





2ND FLOOR

9TH FLOOR **1ST FLOOR** 



17TH FLOOR

22ND FLOOR

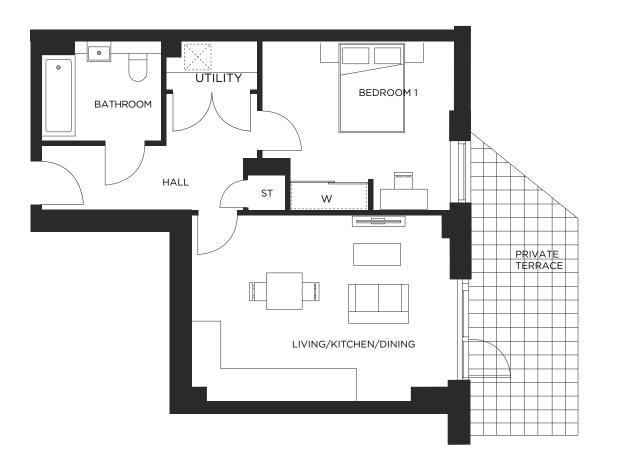
**20TH FLOOR** 

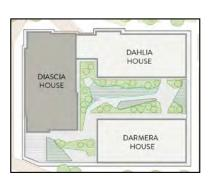
19TH FLOOR



APARTMENT TYPE D1-09

PLOT: D1.01.09 1 BEDROOM APARTME	NT	
Living/Kitchen/Dining	5.71 m x 3.99 m	18' 9" X 13' 1"
Bedroom 1	4.21 m x 3.65 m	13' 10" X 12' 0"
Total Internal Area	58.6 sq m	631 sq ft







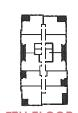
22ND FLOOR

21ST FLOOR

20TH FLOOR

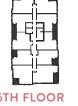
19TH FLOOR

18TH FLOOR

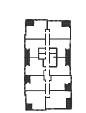






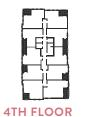


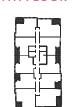
6TH FLOOR











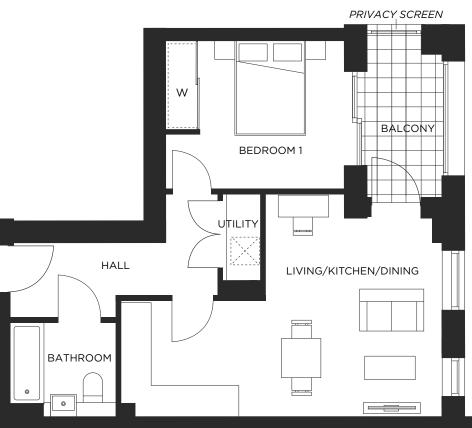








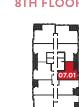
iving/Kitchen/Dining	6.66 m x 4.62 m	21' 11 X 15' 2"'
edroom 1	3.68 m x 3.02 m	12' 1" X 9' 11'
otal Internal Area	50.2 sq m	541 sq ft





20TH FLOOR



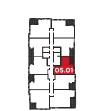












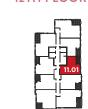


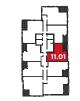
























18TH FLOOR

9TH FLOOR

10TH FLOOR

**1ST FLOOR** 

APARTMENT TYPE D1-10

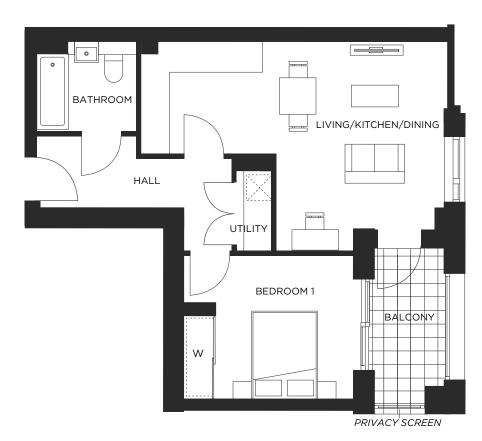
D1.07.01, D1.08.01,	1.01, D1.12.01,

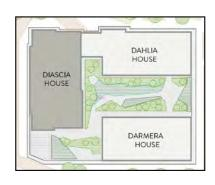
_		PRIVACY SCREEN
	w	BALCONY
	BEDRO	DOM 1
HALL	UTILITY	
		LIVING/KITCHEN/DINING
BATHROOM		

APARTMENT TYPE D1-13

#### PLOTS: D1.02.10, D1.03.10, D1.04.10, D1.05.10

I BEDROOM AFARTME	IN I	
Living/Kitchen/Dining Bedroom 1	6.67 m x 4.59 m 3.38 m x 3.07 m	21' 11" X 15' 1" 12' 1" X 10' 1"
Total Internal Area	51.0 sq m	549 sq ft







16TH FLOOR

15TH FLOOR

14TH FLOOR

22ND FLOOR

20TH FLOOR

19TH FLOOR

18TH FLOOR

17TH FLOOR

10TH FLOOR

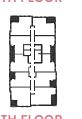
9TH FLOOR



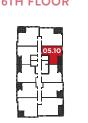


8TH FLOOR





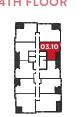















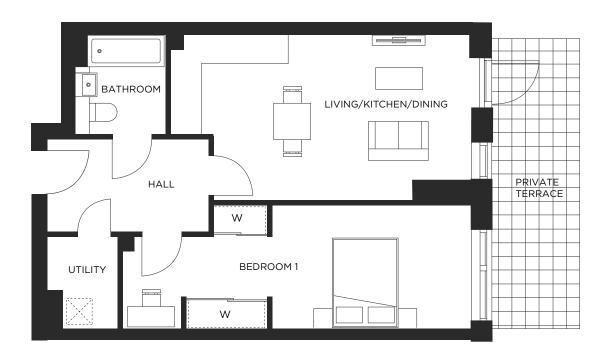




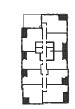
## 1 BEDROOM APARTMENT

APARTMENT TYPE D1-20









8TH FLOOR









14TH FLOOR **6TH FLOOR** 







**5TH FLOOR** 



**20TH FLOOR** 

22ND FLOOR











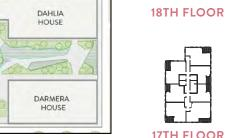














9TH FLOOR

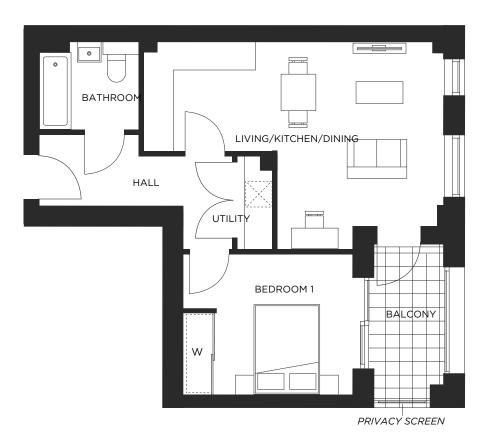
**1ST FLOOR** 

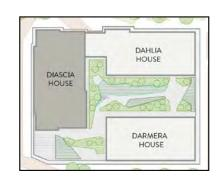


APARTMENT TYPE D1-23

S: D1.06.10, D1.07.10, D1.08.09, D1.09.09, D1.10.09, 09, D1.12.08, D1.13.08, D1.14.08, D1.15.08, D1.16.07, 07, D1.18.07, D1.19.07, D1.20.07, D1.21.07, D1.22.07,

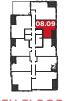
Living/Kitchen/Dining	6.67 m x 4.60 m	21' 11" X 15' 1"
Bedroom 1	3.69 m x 3.07 m	12' 1" X 10' 1"
Total Internal Area	50.8 sq m	547 sq ft







16TH FLOOR



8TH FLOOR



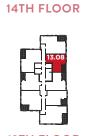


7TH FLOOR





**6TH FLOOR** 



11TH FLOOR

10TH FLOOR

9TH FLOOR

22ND FLOOR

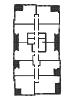
21ST FLOOR

20TH FLOOR

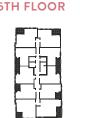
19TH FLOOR

18TH FLOOR

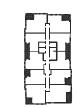
17TH FLOOR

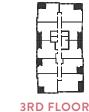


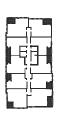










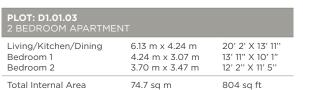


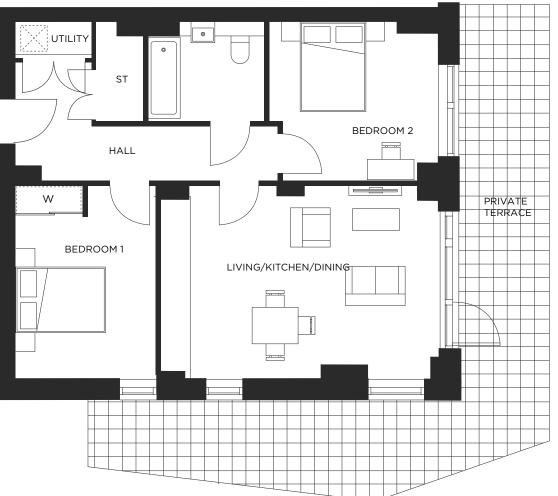




## 2 BEDROOM APARTMENT

APARTMENT TYPE D1-03









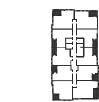


8TH FLOOR















22ND FLOOR

**20TH FLOOR** 

19TH FLOOR

18TH FLOOR

17TH FLOOR









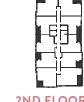












2ND FLOOR



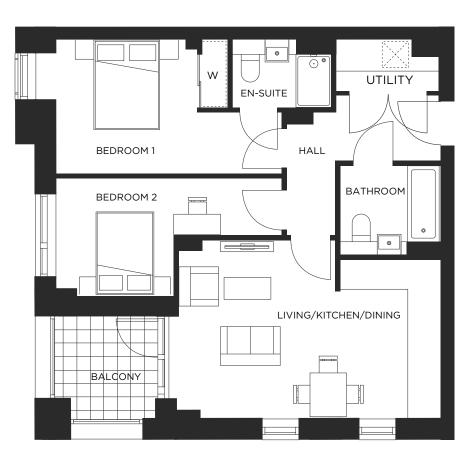
9TH FLOOR

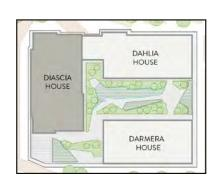
**1ST FLOOR** 

APARTMENT TYPE D1-04

### DTS: D1.02.04, D1.03.04, D1.04.04, D1.05.04, D1.06.04, D7.04, D1.08.04, D1.09.04, D1.10.04, D1.11.04 EDROOM APARTMENT

Living/Kitchen/Dining Bedroom 1	5.69 m x 3.89 m 4.95 m x 2.90 m	18' 8" X 12' 9" 16' 3" X 9' 6"
Bedroom 2	4.95 m x 2.56 m	16′ 3″ X 8′ 5″
Total Internal Area	65.2 sq m	702 sq ft









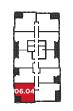
16TH FLOOR





7TH FLOOR





**6TH FLOOR** 



13TH FLOOR

14TH FLOOR

22ND FLOOR

21ST FLOOR

20TH FLOOR

19TH FLOOR

17TH FLOOR





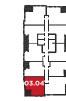














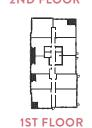




11TH FLOOR

9TH FLOOR





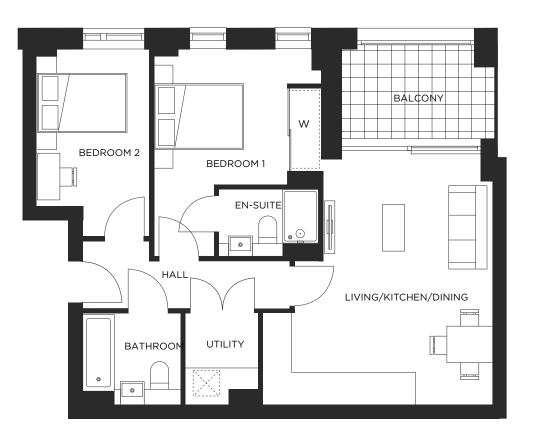
## 2 BEDROOM APARTMENT

#### APARTMENT TYPE D1-08

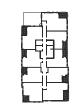
715 sq ft



Total Internal Area







8TH FLOOR





**7TH FLOOR** 

14TH FLOOR **6TH FLOOR** 







**5TH FLOOR** 13TH FLOOR



22ND FLOOR

21ST FLOOR

**20TH FLOOR** 





**4TH FLOOR** 







19TH FLOOR

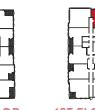
10TH FLOOR







2ND FLOOR



**1ST FLOOR** 

9TH FLOOR



Living/Kitchen/Dining Bedroom 1	5.92 m x 4.20 m 2.96 m x 4.65 m	19' 5" x 13' 10" 9' 9" x 15' 3"
Bedroom 2  Total Internal Area	3.97 m x 3.40 m 73.3 sq m	13' 1" x 11' 2" 789 sq ft
Total Internal Area	75.5 39 111	703 39 11





21ST FLOOR

20TH FLOOR

19TH FLOOR

17TH FLOOR



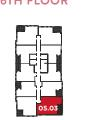
13TH FLOOR

16TH FLOOR

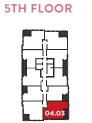


7TH FLOOR

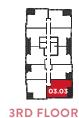
8TH FLOOR













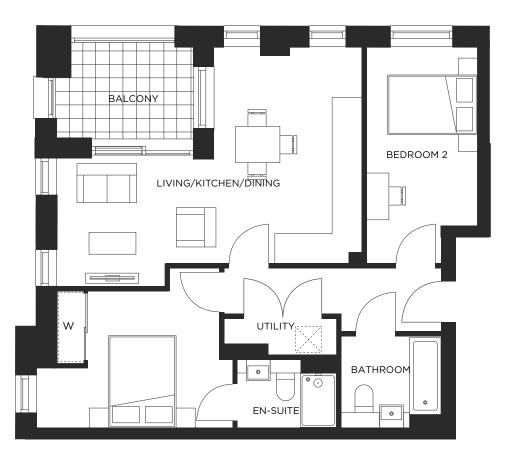




APARTMENT TYPE D1-12



iving/Kitchen/Dining dedroom 1 dedroom 2	6.71 m x 4.73 m 4.30 m x 3.47 m 4.74 m x 2.41 m	22' 1" X 15' 6" 14' 2" X 11' 5" 15' 7" X 7' 11"
otal Internal Area	67.3 sq m	725 sq ft







8TH FLOOR

22ND FLOOR

**20TH FLOOR** 

19TH FLOOR

18TH FLOOR

17TH FLOOR

HOUSE



14TH FLOOR

**6TH FLOOR** 























**1ST FLOOR** 



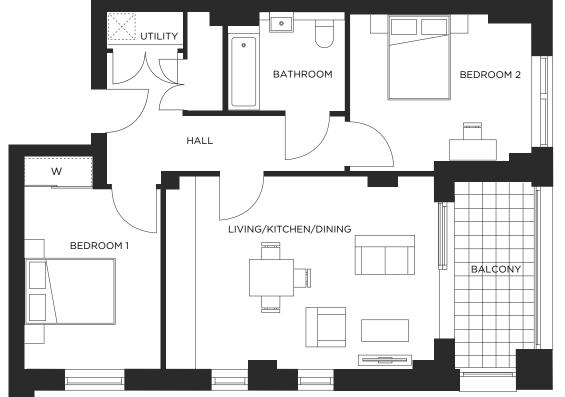
9TH FLOOR

10TH FLOOR

APARTMENT TYPE D1-11

DTS: D1.02.03, D1.03.03, D1.04.03, D1.05.03, D1.06.03, O7.03, D1.08.03, D1.09.03, D1.10.03, D1.11.03

Living/Kitchen/Dining	5.92 m x 4.20 m	19' 5" x 13' 10"
Bedroom 1	2.96 m x 4.65 m	9' 9" x 15' 3"
Bedroom 2	3.97 m x 3.40 m	13' 1" x 11' 2"
Total Internal Area	73.3 sq m	











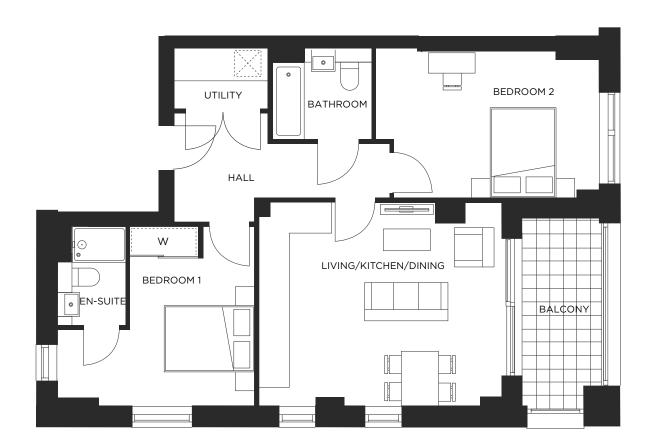


**1ST FLOOR** 

APARTMENT TYPE D1-14

#### LOTS: D1.12.03, D1.13.03, D1.14.03, D1.15.03

Living/Kitchen/Dining	5.34 m x 4.46 m	17' 6'' X 14' 8''
Bedroom 1 Bedroom 2	4.34 m x 3.91 m 4.87 m x 3.19 m	12' 10" X 14' 3" 16' 0" X 10' 6''
Total Internal Area	74.7 sq m	804 sq ft

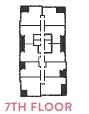




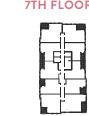
14TH FLOOR

8TH FLOOR

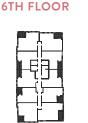


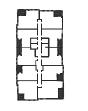






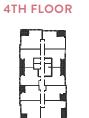
**6TH FLOOR** 

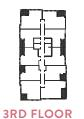


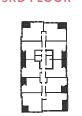


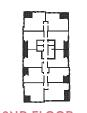


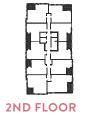


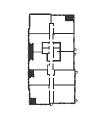














HOUSE

22ND FLOOR

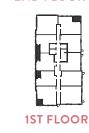
21ST FLOOR

**20TH FLOOR** 

19TH FLOOR

17TH FLOOR 9TH FLOOR

11TH FLOOR

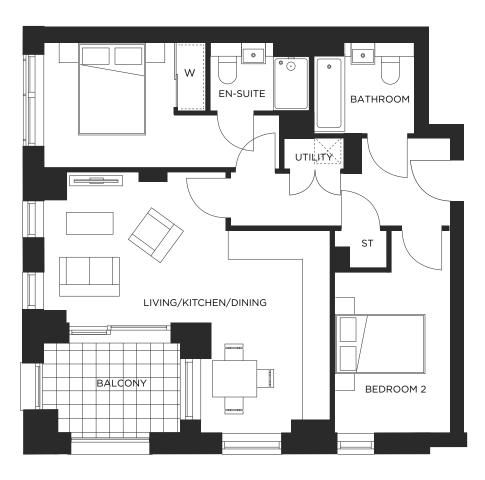


## 2 BEDROOM APARTMENT

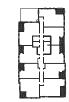
#### APARTMENT TYPE D1-15

OT: D1.12.04, D1.13.04, D1.14.04, D1.15.04, D1.16.03, 17.03, D1.18.03, D1.19.03, D1.20.03, D1.21.03, D1.22.03

Living/Kitchen/Dining	6.31 m x 5.75 m	20' 9" X 18' 11"
Bedroom 1	5.20 m x 2.72 m	17' 1" X 8' 11"
Bedroom 2	4.45 m x 2.44 m	14' 7" X 8' 0"
Total Internal Area	67.7 sq m	729 sq ft



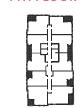




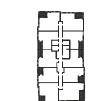
8TH FLOOR



7TH FLOOR

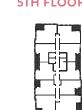




















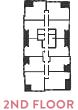






12TH FLOOR







**1ST FLOOR** 

17TH FLOOR

HOUSE

22ND FLOOR

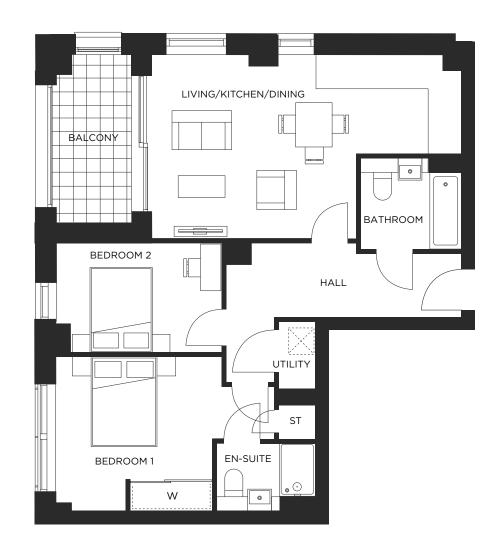
21ST FLOOR

9TH FLOOR

APARTMENT TYPE D1-16

PLOTS: D1.08.07, D1.09.07, D1.10.07, D1.11.07, D1.12.06, D1.13.06, D1.14.06, D1.15.06 D1.16.05, D1.17.05, D1.18.05, D1.19.05, D1.20.05, D1.22.05

Living/Kitchen/Dining Bedroom 1	6.72 m x 4.01 m 4.79 m x 3.33 m	22' 1" X 13' 2" 15' 9" X 10' 11"
Bedroom 2	3.64 m x 2.36 m	11' 11" x 7' 9"
Total Internal Area	67.9 sq m	731 sq ft







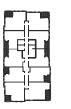
8TH FLOOR 16TH FLOOR



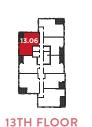


7TH FLOOR





**6TH FLOOR** 



12TH FLOOR

11TH FLOOR

10TH FLOOR

9TH FLOOR

14TH FLOOR

22ND FLOOR

21ST FLOOR

**20TH FLOOR** 

19TH FLOOR

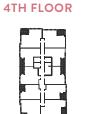
18TH FLOOR

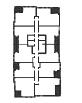
17TH FLOOR

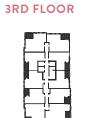














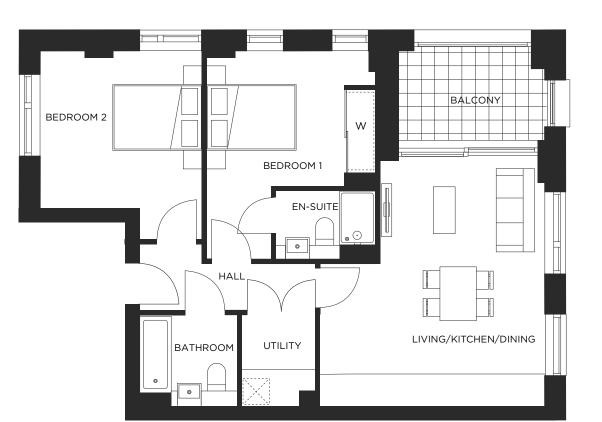


## 2 BEDROOM APARTMENT

APARTMENT TYPE D1-17



Living/Kitchen/Dining Bedroom 1 Bedroom 2	5.32 m x 4.95 m 4.59 m x 3.75 m 4.14 m x 3.56 m	17' 5" X 16' 3" 15' 1" X 12' 4" 13' 7" X 11' 8"
Total Internal Area	69.9 sq m	753 sq ft





16TH FLOOR



8TH FLOOR

**7TH FLOOR** 

**6TH FLOOR** 

14TH FLOOR









13TH FLOOR









22ND FLOOR

21ST FLOOR

**20TH FLOOR** 

19TH FLOOR

















**1ST FLOOR** 

18TH FLOOR 17TH FLOOR

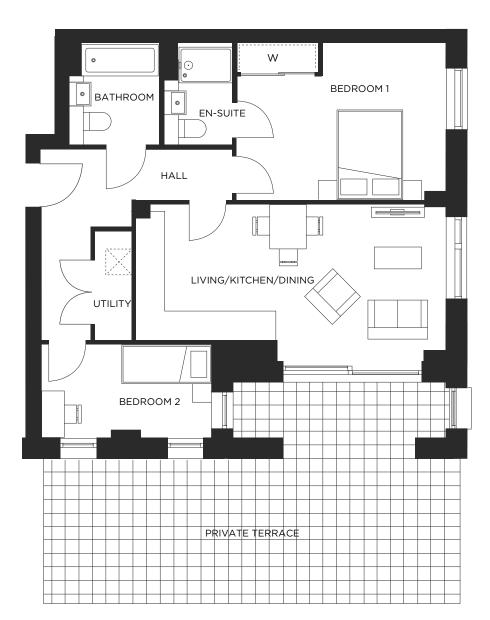
HOUSE

DARMERA

9TH FLOOR

#### APARTMENT TYPE D1-18

<b>PLOT: D1.16.02</b> 2 BEDROOM APARTME	NT	
Living/Kitchen/Dining	6.82 m x 3.45 m	22' 5" X 11' 4"
Bedroom 1	4.58 m x 3.38 m	15' O" X 11' 1"
Bedroom 2	3.73 m x 2.03 m	12' 3" X 6' 8"
Total Internal Area	68.3 sq m	736 sq ft









16TH FLOOR



14TH FLOOR

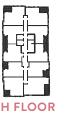
22ND FLOOR

20TH FLOOR

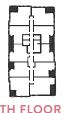
19TH FLOOR

18TH FLOOR

17TH FLOOR





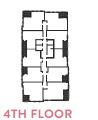


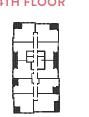


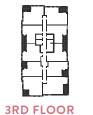


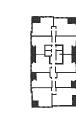








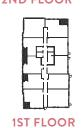






10TH FLOOR

9TH FLOOR

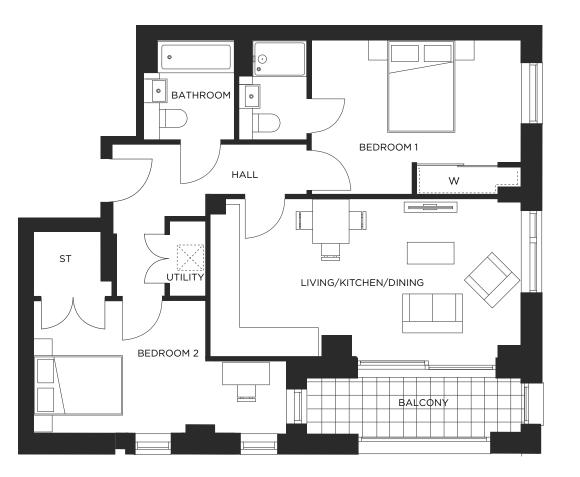


## 2 BEDROOM APARTMENT

#### APARTMENT TYPE D1-19



.iving/Kitchen/Dining	6.82 m x 3.45 m	22' 5" x 11' 4"
Bedroom 1	4.58 m x 3.38 m	15' 0" X 11' 1"
Bedroom 2	5.54 m x 2.88 m	18' 2" X 9' 6"
otal Internal Area	76.6 sq m	825 sq ft





22ND FLOOR

21ST FLOOR

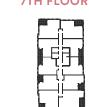
20TH FLOOR

18TH FLOOR

17TH FLOOR

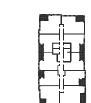










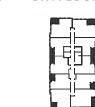


























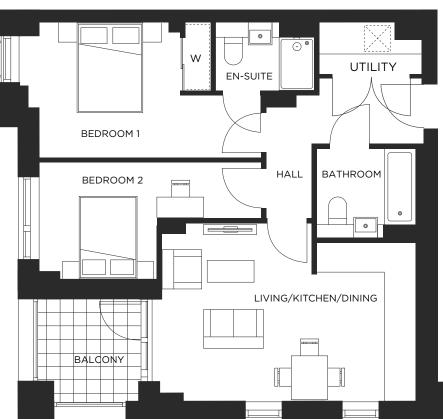


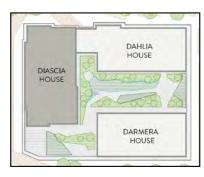
2ND FLOOR

**1ST FLOOR** 

9TH FLOOR

PLOT: D1.01.04 2 BEDROOM APARTME	NT	
Living/Kitchen/Dining Bedroom 1 Bedroom 2	5.59 m x 3.90 m 4.88 m x 2.92 m 4.88 m x 2.55 m	18' 4" X 12' 9" 16' 0" X 9' 7" 16' 0" X 8' 4"
Total Internal Area	63.9 sg m	689 sa ft

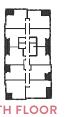






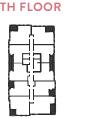
16TH FLOOR





8TH FLOOR





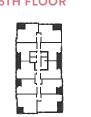
**6TH FLOOR** 



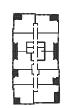
14TH FLOOR



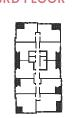








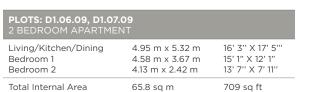






## 2 BEDROOM APARTMENT

APARTMENT TYPE D1-22



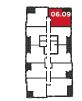






8TH FLOOR





14TH FLOOR











12TH FLOOR 4TH FLOOR









2ND FLOOR

**1ST FLOOR** 



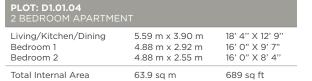


19TH FLOOR

9TH FLOOR

10TH FLOOR

APARTMENT TYPE D1-21







22ND FLOOR

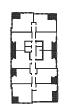




















**1ST FLOOR** 



## WITH YOU AT EVERY STEP

AT REDROW WE UNDERSTAND THAT BUYING A NEW HOME IS PROBABLY ONE OF THE BIGGEST DECISIONS YOU'LL EVER MAKE. IT'S A MAJOR FINANCIAL COMMITMENT TOO.

That's why you need to make the right decision about who to buy from. At Redrow we like to make it as easy as possible for you to buy your dream home. So, as soon as you choose to buy, we'll guide you through the entire process. Our Sales and Customer Service teams will always be on hand to give you the best possible advice and to help take away the stress at every stage.

They'll give you all the information you could possibly need about your new home, provide regular updates on the progress of your build and keep you fully informed on the legal side of things right from reservation to completion.

#### THERE FOR YOU FOR AS LONG AS YOU NEED US









## A DYNAMIC PRESENCEIN LONDON





## INNOVATIVE LIVING

## ASUSTAINABLE REDROW

IN 2018, REDROW SET UP THE REDROW ASPIRATIONS ACTION PLAN TO ENSURE THAT YEAR ON YEAR OUR BUSINESS CONTINUES TO IMPROVE IN ENVIRONMENTAL SUSTAINABILITY, AIMING TO BE ONE OF THE MOST SUSTAINABLE AND SOCIALLY RESPONSIBLE COMPANIES IN OUR FIELD.

In 2019, Redrow were awarded gold in the NextGeneration benchmarking system for sustainability.



SINCE THEN WE HAVE DELIVERED SOME OF THE FOLLOWING KEY HIGHLIGHTS:

#### OUR TRAVEL PLAN

97.4%

## COMMUNITY AND ENVIRONMENTAL VALUES

IMPROVING THE ENVIRONMENT AND QUALITY OF LIFE FOR OUR CUSTOMERS AND COMMUNITIES IS AT THE HEART OF REDROW'S OPERATIONS.

#### ENVIRONMENT

Our Sustainability Strategy is to:

- Be more efficient in our use of resources such as energy and water
- Protect and enhance biodiversity
- Reduce the environmental impact of our homes through their design and construction, and the way residents live in them
- Work with suppliers to help them reduce their impact on the environment. This covers ethical material sourcing, transport and delivery, packaging, health and safety, workforce competency, training and welfare

We operate a system that ensures we manage our environmental impacts in a systematic way and is certified by the British Standards Institute to the international standard ISO 14001.

- At Colindale Gardens 100% of the heating supply for all the buildings will come from the on-site District Heat Network
- All residents will have access to our Car Club, and sustainable travel incentives are available as part of our Travel Plan
- Across all Redrow sites, 99.9% of timber used was responsibly sourced in 2019 and the amount of waste we diverted from landfill has increased to 97.4%

#### COMMUNITY

Colindale Gardens is a vibrant new community within an attractive green setting. Throughout its build programme, Redrow is committed to supporting local labour and training.

We are providing opportunities for:

- Over 90 apprentices
- 110 work experience placements
- 1000 site visits
- 500 workshops for local students

Redrow is the first Founding Patron of the nearby OnSide Youth Zone, at Montrose Playing Fields to the north of Colindale station. This £6 million state-of-the-art youth centre will give young people a quality, safe and affordable place to go in their leisure time.



## RECENT **AWARDS**





2023 WhatHouse? Award Best Large Housebuilde



7 with Five Star award







64th place of Top 100 lis



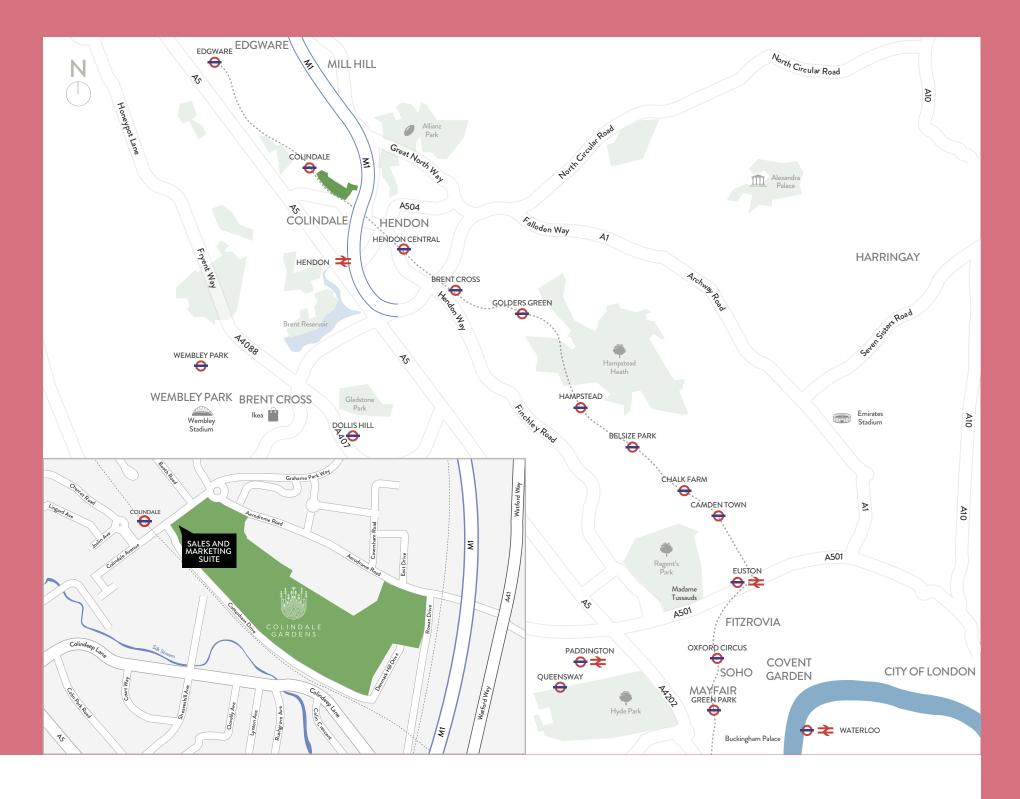


mark Hill Drive NW9 4BQ

+44 (0)20 8358 8340



57 56




#### CUSTOMER EXPERIENCE SUITE

Colindale Gardens 144 Colindale Avenue London NW9 5HU Contact us

020 8003 9782

www.colindalegardens.com colindalegardens@redrow.co.uk

The information contained in this document is provided for general guidelines only and does not form the whole or any part of any offer, contract or warranty. These particulars should not be relied upon as accurately describing any of the specific matters described by any order under the Consumer Protection from Unfair Trading Regulations 2008. Customers are strongly advised to contact a Redrow Homes Limited representative for further details and to satisfy themselves as to their accuracy. Your attention is drawn to the fact that it may not be possible to obtain all products as referred to in the specification. In such cases, a similar alternative will be provided. Redrow Homes Limited reserve the right to make these changes as required. All information and computer representations contained in this document are taken from design intent material and may be subject to further design development. Floorplans are for approximate measurements only. All measurements may vary within a tolerance of 5%. They are not intended to be used for carpet sizes, applicance sizes or items of fruiture. Images are representative only. Maps are not to scale and show approximate locations only. Kitchen layouts are indicative only and subject to optimisation by Redrow Homes Limited. Colindale Gardens is a marketing name and will not necessarily form part of the approved postal address. Version 7 - November 2021.



#### WWW.COLINDALEGARDENS.COM

